Lexington County South Carolina

Consolidated Annual Performance and Evaluation Report



PROGRAM YEAR 2010

JULY 1, 2010 – JUNE 30, 2011

Staff

RONALD T. SCOTT Community Development Director

RHONDA DEAN Community Development Administrator

> AYESHA DRIGGERS HOME Program Administrator

RENEE MILLER-COTTON Community Development Technician

JERRYELLYN ANDERSON Community Development Assistant

County of Lexington Community Development Department Grant Programs Division 212 South Lake Drive, Suite 401 Lexington, South Carolina 29072 Telephone: (803) 785-8121 Fax: (803) 785-8188 www.lex-co.com

Table of Contents

INTRODUCTION AND SUMMARY
AVAILABLE FUNDS, EXPENDITURES AND AMENDMENTS1
SOURCES OF FUNDS
LEVERAGING OF FUNDS
SUMMARY OF EXPENDITURES
TIMELINESS OF EXPENDITURES
PROJECT EXPENDITURES
AMENDMENTS
ASSESSMENT OF 5-YEAR GOALS AND OBJECTIVES
SUMMARY OF ACTIVITIES AND ACCOMPLISHMENTS
TECHNICAL ASSISTANCE, EDUCATION AND OUTREACH ACTIVITIES
GEOGRAPHIC DISTRIBUTION
COMPLETED PROJECTS
CONTINUED PROJECTS
AFFIRMATIVELY FURTHERING FAIR HOUSING
IMPEDIMENT ISSUES
ACCOMPLISHMENTS DURING THE PROGRAM YEAR
AFFIRMATIVELY FURTHERING FAIR HOUSING ACTIVITIES
AFFORDABLE HOUSING ACTIVITIES4
CONTINUUM OF CARE5
OTHER ACTIONS6
OBSTACLES TO MEETING UNDERSERVED NEEDS
GAPS IN INSTITUTIONAL STRUCTURE
PUBLIC HOUSING AND RESIDENT INITIATIVES
MONITORING
EVALUATE AND REDUCE LEAD BASED PAINT HAZARDS
OUTREACH TO MINORITY AND WOMEN- OWNED BUSINESSES
HUD PROGRAM REQUIREMENTS7
NATIONAL OBJECTIVES AND ELIGIBLE ACTIVITIES
DISPLACEMENT / RELOCATION
PROGRAM INCOME
Lexington County, South Carolina Program Year 2010 Consolidated Annual Performance and Evaluation Report

Page | 2

TAB

<u>TAB</u>

Introduction

Lexington County, South Carolina, has been a participant in the Community Development Block Grant (CDBG) Program since July 1, 2000 and a Participating Jurisdiction (PJ) in the HOME Investment Partnerships Program (HOME) since July 1, 2008. These programs are funded by the United States Department of Housing and Urban Development (HUD) through an annual formula allocation. All municipalities within the County participate in the County's entitlement. CDBG project activities are targeted to provide decent housing, a suitable living environment, and to expand economic opportunities for low and moderate income (LMI) persons. The primary objective of the HOME Program is to create affordable housing for LMI households. The County has completed its first year of activities for the Consolidated Plan for Program Years 2010-2014.

The County's CDBG and HOME programs are housed in the Grant Programs Division within the Community Development Department. The Community Development Department also coordinates the permitting and development functions for the current and future residential, commercial, and industrial interests of Lexington County. These activities are accomplished by several divisions in cooperation with other County departments and outside agencies.

This report reflects the activities and expenditures for Lexington County's Grant Programs Division during Program Year 2010, July 1, 2010 through June 30, 2011. The new projects for Program Year 2010 were identified in the County's Annual Action Plan submitted to HUD in May 2010. The following is a list of all new projects that were approved for Program Year 2010 CDBG funds:

- Pelion Family Practice
- BLEC Building Renovations
- Brookland Pediatrics Center Extension
- North Oak Street Sidewalk
- Leaphart Place Community Building
 Renovation
- Work Activity Center Storage Units
- Julius Felder Housing Rehabilitation
- Rural Mobile Food Pantry
- Afterschool Program Scholarships
- Holmes and Alley Street Paving

The following is a list of projects that were approved for Program Year 2010 HOME funds:

- Homeownership Assistance Program
- Home Rehabilitation Program
- Community Housing Development Organization Project

In addition to these, several CDBG projects were carried over from previous years, these included the following:

- Boiling Springs Water Main Extension
- Gibson Road Sidewalk
- State Street Streetscape Phase III
- Pine Street Paving
- South Congaree Sewer Study
- Triangle City Façade Improvements
- Leica Lane Affordable Housing
- State Street Streetscaping Phase IV
- Oak Street Sidewalk
- George Street Sidewalk
- Sistercare Facility Improvements
- Keeping Every Youth Safe Program
- LICS Cargo Truck Purchase
- Minor Home Repair Program
- Demolition & Clearance Program

Consolidated Annual Performance and Evaluation Report (CAPER) Summary

July 1, 2010 – June 30, 2011

The United States Department of Housing and Urban Development (HUD) requires consolidated planning and reporting of all communities as a condition of receiving federal grants for housing and community development including CDBG and HOME. At the end of each fiscal year, CDBG and HOME recipient communities across the Country report to their citizens and elected officials how they have utilized their grant funds to improve the community and the lives of the people who live in it. The Consolidated Annual Performance and Evaluation Report (CAPER) is the HUD-prescribed vehicle for providing that information.

Lexington County has successfully completed the first year of the County's Five-Year Consolidated Plan. Activities undertaken during this period reflect the goals and objectives as stated in the County's Five-Year Consolidated Plan for 2010 to 2014 and the 2010 Annual Action Plan. The Community Development Department is pleased to report effective performance on meeting project objectives in Program Year 2010. The Community Development Grant Programs Division continues its efforts to be effective stewards of federal funds in the service of its residents.

CDBG PROGRAM ACCOMPLISHMENTS AND HIGHLIGHTS

CDBG TOTAL EXPENDITURES: \$1,964,351.62

PROJECTS COMPLETED

- Boiling Springs Water Main Extension (\$400,000.00) Provided public water service to low and moderate income residents along Boiling Springs Road from Pond Branch Road to Highway 6.
- Pine Street Paving (\$108,868.02) Paved Pine Street, an unpaved road located in a low and moderate income area in the Town of South Congaree.
- Afterschool Program Scholarships (\$56,730.00) Provided funding for low and moderate income children to attend the Lexington Family YMCA's Afterschool Program.
- South Congaree Sewer Study (\$44,000.00) Conducted a comprehensive study of extending public sewer service to the Town of South Congaree.
- Sistercare Facility Improvements (\$35,568.00) Facility improvements were made to a shelter that included constructing a sidewalk, storage room addition, and purchase of a storage building.
- Holmes and Alley Street Paving (\$30,225.84) Paved Alley, Holmes and Brown Streets, three unpaved roads located in a low and moderate income area in the City of West Columbia.

- LICS Cargo Truck Purchase (\$26,357.00) Purchased a cargo truck to pickup and distribution of food and emergency services to Lexington County residents.
- Work Activity Storage Units (\$4,120.00) Purchased two freight containers to secure storage of lawn maintenance equipment and supplies at the Three Fountains and Batesburg-Leesville Work Activity Centers.

CDBG PROJECTS NEARING COMPLETION

- Gibson Road Sidewalk
- State Street Streetscaping Phase III
- Leica Lane Affordable Housing
- Triangle City Façade Improvements
- State Street Streetscaping Phase IV
- Oak Street Sidewalk
- George Street Sidewalk
- Keeping Every Youth Safe Program
- Minor Home Repair Program
- Demolition and Clearance Program

HOME PROGRAM ACCOMPLISHMENTS AND HIGHLIGHTS

HOME TOTAL EXPENDITURES: \$488,802.07

- Homeownership Assistance Program Twenty-seven (27) households received \$5,000 in downpayment assistance and/or closing cost assistance.
- Housing Rehabilitation Program Fifteen (15) households were assisted with repairs to owner-occupied units.
- Community Housing Development Organizations (CHDO) One (1) household purchased a new construction house developed by Carolina Community Development Corporation.

Available Funds, Expenditures and Amendments

SOURCES OF FUNDS

The United States Department of Housing and Urban Development (HUD) awarded Lexington County the following funds for the 2010 Program Year:

Community Development Block Grant (CDBG)	\$1,630,118
HOME Investment Partnerships (HOME)	\$634,481

These awards were made as formula grants under the regulations of HUD's Community Planning Department. The funding was allocated through the County's Annual Action Plan for 2010 and the County's annual budgetary process. The total amount of CDBG funds available during the 2010 Program Year was \$1,651,400. The total amount of HOME funds available during the 2010 Program Year was \$659,481.

LEVERAGING OF FUNDS

Lexington County is very conscious of the value of partnering with other entities to leverage resources and support for various community development projects. The County makes every reasonable effort to extend its funds with other revenue sources.

The 2010 Program leveraged funds in the following new projects:

- Rural Mobile Food Pantry: \$612,955
 - Harvest Hope Food Bank contributing funds from other grants.
- Pelion Family Practice: \$150,000
 - Eau Claire Cooperative Health Centers (ECCHC) contributing funds from the Lexington Medical Center and other resources.
- Afterschool Program Scholarships: \$129,790
 - Lexington Family YMCA contributing funds from other grants and other resources.
- Brookland Pediatric Center Extension: \$25,000
 - Eau Claire Cooperative Health Centers (ECCHC) contributing funds.

LEVERAGING OF FUNDS

Exhibit I is a summary of the \$917,745 leveraged to date for Program Year 2010 projects.

EXHIBIT I

Project	CDBG	Leveraged Funds	Total Investment
Rural Mobile Food Pantry	\$135,000	 \$612,955 - other grant funds received by Harvest Hope Food Bank 	\$747,955
Pelion Family Practice	\$703,665	 \$150,000 – ECCHC contributing funds from Lexington Medical Center and other resources 	\$853,665
Afterschool Program Scholarships	\$56,730	 \$129,790- other grant funds and resources received by the Lexington Family YMCA 	\$186,520
Brookland Pediatric Center Extension	\$125,000	 \$25,000 - ECCHC contributing funds from other sources 	\$150,000
Total Investment in 2010 Leveraged CDBG Projects:			\$1,938,140

SUMMARY OF EXPENDITURES

During the 2010 Program Year, a total of \$1,964,351.62 in CDBG funds were expended on activities identified in the 2010 Action Plan and in previous Action Plans. HUD requires that a minimum of 70 percent of CDBG expenditures (not including planning and administration) benefit LMI persons or households over a one to three-year reporting period. During the 2010 Program Year, all funds other than planning and administration were expended on activities benefiting over 70 percent LMI persons and households.

Expenditures were made during the Program Year for various activities including parking improvements, streetscaping, a needs analysis, demolition and clearance, street paving, sewer study, and home repairs. Exhibit II is a summary of the expenditures for the 2010 Program Year.

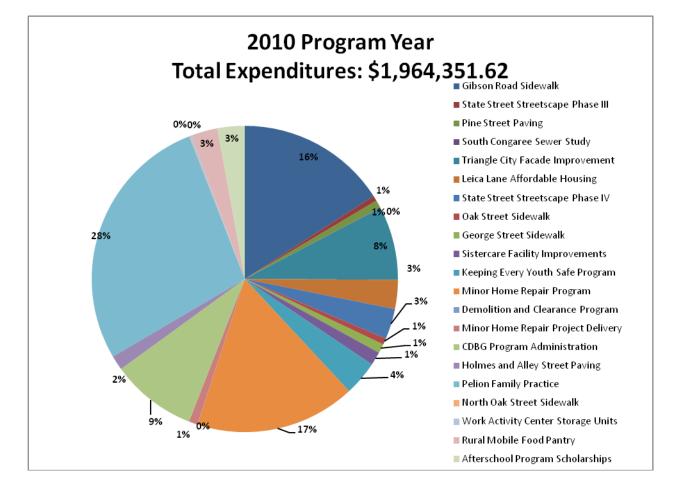
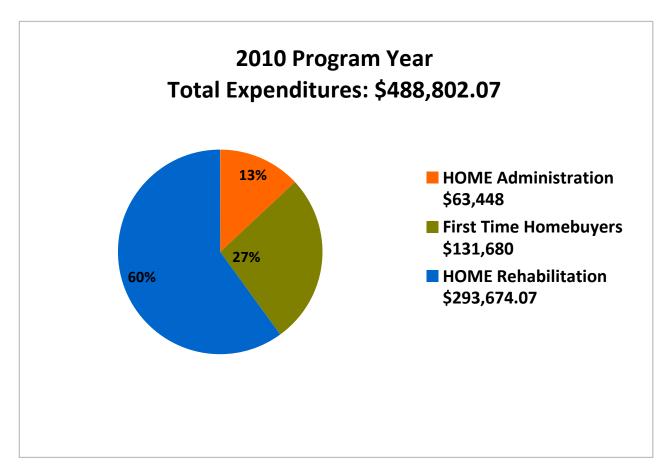


EXHIBIT II

During the 2010 Program Year, a total of \$488,802.07 in HOME funds was expended on administration and activities identified in the 2010 Action Plan and in previous Action Plans. During the 2010 Program Year, all funds were expended on activities benefiting 100 percent LMI persons and households.

Expenditures were made during the Program Year for various activities including homeownership assistance, housing rehabilitation, and a CHDO new construction project. Exhibit III is a summary of the expenditures for the 2010 Program Year.





TIMELINESS OF EXPENDITURES

Ensuring timely expenditures of available CDBG and HOME funds is a priority. The Grant Programs staff constantly monitors expenditures and funds available.

As shown in Exhibit IV, the County spent approximately 53% of its total available CDBG funds and met the timeliness factor for the program year.

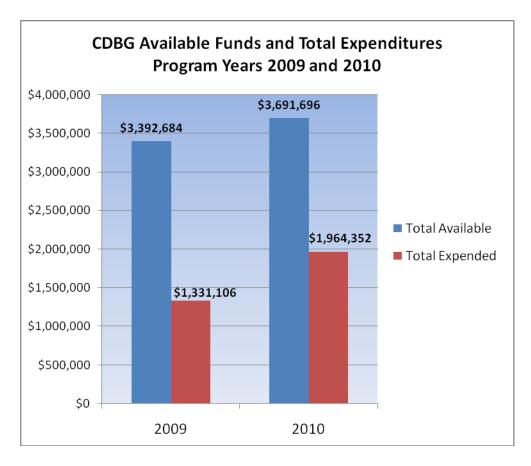


EXHIBIT IV

The HOME Program is required to commit 100% of the 2008 Program Year funds prior to September 2010. As show in Exhibit V, the County has committed 100% if 2008 funds and met the commitment deadline.

EXHIBIT V

Fiscal Year	Amount Authorized for	Amount Committed to	Percent
	Activities	Activities	Committed
2008	\$680,090	\$680,090	100%
2009	\$575,032.50	\$27,104.51	4.7%

As shown in Exhibit VI, the County spent approximately 52% of its total available HOME funds during the program year.

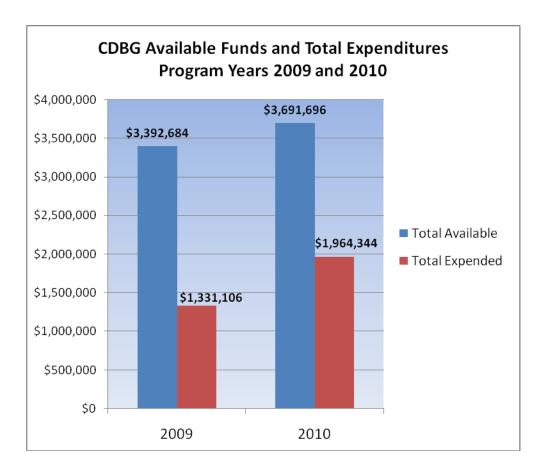


EXHIBIT VI

PROJECT EXPENDITURES

The County's CDBG expenditures on projects are shown in Exhibit VII below:

EXHIBIT VII

Activity No.	Project	Budgeted	Expended in Program Year	Expended to Date	Carry Forward Amount
44	Gibson Road Sidewalk	\$395,000	\$312,221.10	\$353,353.10	\$41,646.90
45	State Street Streetscape Phase III	\$206,249	\$10,848	\$13,290	\$192,959
45	Pine Street Paving	\$140,000	\$16,433.32	\$108,868.02	Complete
50	South Congaree Sewer Study	\$44,000	\$418	\$44,000	Complete
55	Triangle City Facade Improvement	\$220,000	\$152,748	\$162,868.45	\$57,131.55
57	Leica Lane Affordable Housing	\$60,449	\$60,449	\$60,449	\$0
77	State Street Streetscape Phase IV	\$266,774	\$63,005.30	\$63,005.30	\$203,768.70
78	Oak Street Sidewalk	\$165,640	\$13,000	\$15,366	\$150,274
79	George Street Sidewalk	\$126,500	\$19,201.75	\$19,201.75	\$107,298.25
80	Sistercare Facility Improvements	\$35,650	\$27,850	\$35,568	Complete
82	Keeping Every Youth Safe Program	\$111,305	\$71,701.45	\$93,549.77	\$17,755.23
86	Minor Home Repair Program	\$575,000	\$332,650.50	\$440,058	\$134,942
87	Demolition and Clearance Program	\$25,000	\$480	\$4,600	\$20,400
170	Minor Home Repair Project Delivery	\$21,075	\$17,932.91	\$17,932.91	Complete
171	CDBG Program Administration	\$201,986	\$177,886.61	\$177,886.61	Complete
172	Holmes and Alley Street Paving	\$50,000	\$30,225.84	\$30,225.84	Complete
173	Pelion Family Practice	\$703,665	\$541,060.84	\$541,060.84	\$162,604.16
176	North Oak Street Sidewalk	\$99,388	\$1,370	\$1,370	\$1,370
178	Work Activity Center Storage Units	\$4,120	\$4,120	\$4,120	Complete
179	Rural Mobile Food Pantry	\$135,000	\$54,019	\$54,019	\$80,981
180	Afterschool Program Scholarships	\$56,730	\$56,730	\$56,730	Complete

The County's HOME expenditures on projects are shown in Exhibit VIII below:

Project No.	Project	Budgeted (includes previous year carry forward)	Expended in Program Year	Expended to Date	Carry Forward Amount
11	Homeownership Assistance	\$211,320	\$154,850	\$131,680	\$79,640
13	HOME Rehabilitation Program	\$407,066	\$293,674.07	\$293,674.07	\$113,391.93
18	Community Housing Development Organization	\$583,497	0	\$116,503.08	\$583,497

EXHIBIT VIII

American Recovery and Reinvestment Act

Community Development Block Grant Recovery Program

Lexington County was allocated \$385,148 in Community Development Block Grant Recovery (CDBG-R) Program funds, from the U.S. Department of Housing and Urban Development (HUD) as authorized under Title XII of the American Recovery and Reinvestment Act (ARRA) of 2009. The CDBG Program enables local governments to undertake a wide range of activities intended to create suitable living environments, provide decent affordable housing, and create economic opportunities, primarily for persons of low and moderate income. The purpose of the CDBG-R Program is to carry out eligible activities under the CDBG Program, on an expedited basis, that will maximize job creation and economic benefit.

The County substantially amended its Consolidated Plan 2008 Action Plan to utilize the \$385,148 in CDBG-R funds to make infrastructure improvements to Bitternut Court an unpaved road in the County. Improvements will include road paving and drainage improvements. The County has expended \$293,073.71 in CDBG-R funds. All CDBG-R funds must be expended by September 30, 2012.

Homelessness Prevention and Rapid Re-Housing Program

Lexington County was allocated \$588,970 in Homelessness Prevention and Rapid Re-Housing Program (HPRP) funds, from the U.S. Department of Housing and Urban Development (HUD) as authorized under Title XII of the American Recovery and Reinvestment Act (ARRA) of 2009. The purpose of the HPRP is to provide homelessness prevention assistance to households who would otherwise become homeless, many due to the economic crisis, and to provide assistance to rapidly re-house persons who are homeless.

Through a Request for Qualifications (RFQ) process, Lexington Interfaith Community Services (LICS) was selected to carryout HPRP eligible activities. LICS provides financial assistance through rental assistance, utility payments, moving costs or hotel vouchers and housing relocation and stabilization services through case management, outreach, and housing placement. Through June 30, 2011, 368 persons and 144 households have benefited from HPRP. The County has expended \$448,767.89 in HPRP funds. At least 60 percent of HPRP funds had to be spent within two (2) years, and all funds must be expended by September 30, 2012.

Amendments

During the program year, the County amended the 2008, 2009, and 2010 Annual Action Plans as described below:

Amendment 1:

The County modified the CDBG-R Substantial Amendment to the 2008 Action Plan. The original proposal was to pave Bitternut Court, First Creek Road, Alley Street, and Holmes Street. However, the funding would only cover the cost for engineering and construction of Bitternut Court. The project scope was modified to utilize the \$385,148 in CDBG-R funds for road paving and drainage improvements on Bitternut Court.

The County amended the 2008 Annual Action Plan and reallocated \$40,000 that was originally budgeted for the Alexander Sidewalk project in the City of West Columbia. The City no longer needed the CDBG funds because the sidewalk was constructed by the SC Department of Transportation. The funds were budgeted to pave Alley, Brown, and Holmes streets in the City of West Columbia.

A public notice of the amendments were advertised in the *Lexington Chronicle* newspaper on July 22, 2010 and posted on the County's website for public review. The 30-day comment period ended August 23, 2010. The notification letter was sent to HUD on October 5, 2010.

Amendment 2:

The County amended the 2009 Annual Action Plan and reallocated \$50,000 from the Demolition and Clearance Program to the Minor Home Repair (MHR) Program. The County has not expended the amount funds through Demolition and Clearance Program as originally expected. The MHR Program is an ongoing County project and currently has more eligible applicants than funding available.

The County amended the 2010 Annual Action Plan and reallocated \$200,000 from the Julius Felder Housing Rehabilitation project to the Minor Home Repair (MHR) Program. The Cayce Housing Authority did not receive approval from HUD to add the units they planned to acquire to their housing inventory. The MHR Program is an ongoing County project and currently has more eligible applicants than funding available.

A public notice of the amendments were advertised in the *Lexington Chronicle* newspaper on December 10, 2010 and posted on the County's website for public review. The 30-day comment period ended January 10, 2011 and no comments were received. The notification letter was sent to HUD on January 28, 2011.

SUMMARY OF ACTIVITIES AND ACCOMPLISHMENTS

The priorities identified in Lexington County's Consolidated Plan for Program Years 2010 - 2014 are:

- **Priority Need 1**: Ensure adequate and dependable public facilities are available to provide for basic and essential needs and services.
- **Priority Need 2**: Ensure adequate and safe infrastructure to meet basic needs of residents.
- **Priority Need 3**: Establish or support programs that provide needed public services and/or increase the level of service provided by existing programs.
- **Priority Need 4**: Support and provide assistance to nonprofit and for-profit entities that create, increase or retain employment opportunities for LMI persons.
- **Priority Need 5**: Provide and/or support adequate, safe and affordable housing.
- **Priority Need 6**: Provide mechanisms and forums for collaboration, coordination, and capacity building.

A variety of projects have been implemented since the program's inception that addresses these priorities. Projects have included infrastructure such as water, sewer, and road improvements, neighborhood initiatives addressing public health and safety including storm water drainage systems, fair housing education, homeless analysis, public service projects, public safety facilities, fire services equipment and minor home repairs. These activities benefit many low and moderate-income areas and residents across the County.

The 2000 Census showed that Lexington County had a significant number of block groups with 51% or more LMI persons. The majority of these areas are located in the mostly rural southern portion of the County. These rural areas lack many of the public facilities and infrastructure necessary to foster a strong and healthy community. For that reason, the County continues to focus on the infrastructure-related activities that provide basic services to these rural neighborhoods. The infrastructure and public safety aspects of our plan help build strong and healthy communities that encourage economic opportunities and contribute to enhanced quality of housing, greater employment, and a better quality of life.

TECHNICAL ASSISTANCE, EDUCATION AND OUTREACH ACTIVITIES

JULY 2010

7/6/10

Technical Assistance Meeting City of Cayce State Street Streetscaping Projects

7/9/10

Technical Assistance Meeting Town of Lexington George Street Project

7/13-14/10

HUD Uniform Relocation Act Training HUD Regional Office Atlanta, GA

7/14/10

Meeting Public Transportation Workgroup

7/21/10

Meeting Public Transportation Workgroup

7/22/10

Lexington Interfaith Community Services Homelessness Prevention and Rapid Re-housing Monitoring

7/27-29/10

HUD Lead Based Paint Training Jacksonville, FL

AUGUST 2010

8/4-6/10

HUD Monitoring Homelessness Prevention and Rapid Re-housing HPRP Desk Officer, Office of Special Needs Assistance Programs

8/13/10

Technical Assistance Meeting Central SC Habitat for Humanity

HPRP Training Webinar Annual Performance Report 101

8/20/10

HMIS Task Force Meeting Midlands Area Consortium for the Homeless

8/25/10

Grant Programs Division Public Hearing Consolidated Annual Performance and Evaluation Report (CAPER)

Meeting Public Transportation Workgroup

8/26/10

Pre-Construction Meeting City of West Columbia Façade Improvements Project

8/31/10

Central SC Habitat for Humanity Leica Lane Affordable Housing Project Monitoring

SEPTEMBER 2010

9/1/10 Meeting Public Transportation Workgroup

9/2/10

Lexington Interfaith Community Services Cargo Truck Purchase Project Monitoring

Technical Assistance Meeting Local Columbia HUD Office

9/7/10

Meeting Public Transportation Workgroup

9/15/10

Meeting Public Transportation Workgroup

9/27-30/10 HMIS HEARTH Act Conference Atlanta, GA

9/28/10

Meeting Russell & Jeffcoat (Chapin Office) Homeownership Assistance Program presentation

OCTOBER 2010

10/1/10 Technical Assistance Meeting City of West Columbia

> Lexington County, South Carolina Program Year 2010 Consolidated Annual Performance and Evaluation Report

10/4/10 Application Workshop Lexington County CDBG and HOME Programs

10/6/10

Technical Assistance Meeting Brookland-Lakeview Empowerment Center

10/7/10

Annual Meeting SC Community Development Association

10/8/10

Quarterly Meeting Regional Community Development Departments

HMIS Task Force Meeting Midlands Area Consortium for the Homeless

10/13/10

Meeting Public Transportation Workgroup

10/20-21/10 Building HOME Training Columbia, SC

10/21/10

Quarterly Meeting Midlands Area Consortium for the Homeless

Technical Assistance Meeting Boys and Girls Club of the Midlands

10/22/10

Lexington County Transit Summit Lexington Medical Center

10/29/10

Grant Programs Division Contractor Workshop Lexington County Administration Building

NOVEMBER 2010

11/8/11 Project Site Visit Town of Batesburg-Leesville

11/10/10

Meeting Public Transportation Workgroup

> Lexington County, South Carolina Program Year 2010 Consolidated Annual Performance and Evaluation Report

11/15/10

Planning Meeting Energy Efficiency and Fair Housing Expo

HPRP Meeting Local Columbia HUD Office

11/16/10

SCCDA Board Meeting Municipal Association of South Carolina

11/19/10

Monthly Meeting Central Midlands Homeless Coalition

11/22/10

Technical Assistance Meeting Growing Home Southeast

11/23/10

Technical Assistance Meeting Columbia Housing Authority

11/29/10-12/2/10

HUD Uniform Relocation Act Training Kansas City, MO

11/30/10

Project Site Visits City of Cayce and Towns of Batesburg-Leesville and Swansea

DECEMBER 2010

12/1/10 Project Site Visit Town of Gaston

12/6/10

Sistercare Sistercare Facility Improvement Project Monitoring

12/7/10

SCCDA Board Meeting Municipal Association of South Carolina

12/8/10

Technical Assistance Meeting Eau Claire Cooperative Health Centers **12/10/10** Quarterly Meeting Midlands Area Consortium for the Homeless

12/16/10

HPRP Training Webinar Strategies for Achieving Performance and Spending Goals

12/20/10

Zion Place Groundbreaking Richland County Community Development CHDO Project

JANUARY 2011

1/6/11 EFSP Orientation Meeting United Way of the Midlands

1/7/11

HMIS/HPRP Training Cecil Tillis Center

1/13/11

CDBG Application Presentations Lexington County Administration Building

1/18/11 Planning Meeting Energy Efficiency and Fair Housing Expo

1/18-21 /11 Winter Policy Meeting National Community Development Association Washington, D.C.

1/20/11 Richland County Partners Workshop Richland County Administration Building

1/25/11

Technical Assistance Meeting Central SC Habitat for Humanity

1/27/11

Meeting Public Transportation Workgroup

1/28/11 Quarterly Meeting Regional Community Development Departments

> Lexington County, South Carolina Program Year 2010 Consolidated Annual Performance and Evaluation Report

FEBRUARY 2011

2/2/11 Technical Assistance Meeting City of Cayce

2/3/11

City of West Columbia Triangle City Façade Improvements Monitoring

2/15/11

Planning Meeting Energy Efficiency and Fair Housing Expo

2/16-17/11

SC State Housing Finance and Development Authority Palmetto Affordable Housing Forum

2/18/11

2012 Budget Briefing Local Columbia HUD Office

2/23/11

Meeting Public Transportation Workgroup

MARCH 2011

3/2/11 CDBG Training Webinar Economic Development for Entitlements

3/7/11

Planning Meeting Energy Efficiency and Fair Housing Expo

3/10/11

Quarterly Meeting Regional Community Development Departments

3/11/11

Pre-construction Meeting Pelion Family Practice Project

Technical Assistance Meeting R&T Grading Bitternut Court Road Paving Project

HMIS Task Force Meeting Midlands Area Consortium for the Homeless

3/17/11

Quarterly Meeting Midlands Area Consortium for the Homeless

3/23/11

Technical Assistance Meeting Lexington Interfaith Community Services

APRIL 2011

4/5/11 Evaluation Committee Meeting Midlands Area Consortium for the Homeless

4/7/11

Lexington Interfaith Community Services Homelessness Prevention and Rapid Re-housing Monitoring

4/13/11

Grant Programs Division Public Hearing Annual Action Plan

4/15/11

Grant Committee Meeting Midlands Area Consortium for the Homeless

4/19/11

CHDO Meeting Central SC Habitat for Humanity

4/20/11

Community Land Trust Meeting Eau Claire Print Building

4/28/11

Richland County Partner Luncheon and Award Ceremony Cecil Tillis Center

4/29/11

Lexington County Energy Efficiency and Fair Housing Expo Saluda Shoals River Center

MAY 2011

5/18-20/11 Annual Meeting SC Community Development Association

5/2-4/11

HOME 20th Anniversary Conference Washington, DC

Lexington County, South Carolina Program Year 2010 Consolidated Annual Performance and Evaluation Report

5/13/11

HMIS Task Force Meeting Midlands Area Consortium for the Homeless

5/24/11

Site Visit Septic Tank Replacement Program

June 2011

6/9/11 Housing Trust Fund Meeting Lexington County Administration Building

6/14/11

Transitions Homeless Center Grand Opening Columbia, SC

6/16/11

Evaluation Committee Meeting Midlands Area Consortium for the Homeless

6/21/11

HUD Grantee Meeting Columbia, SC

6/22- 23/11 HUD IDIS Training New Horizons Computer Learning Center

6/28/11

Technical Assistance Meeting Eau Claire Cooperative Health Centers

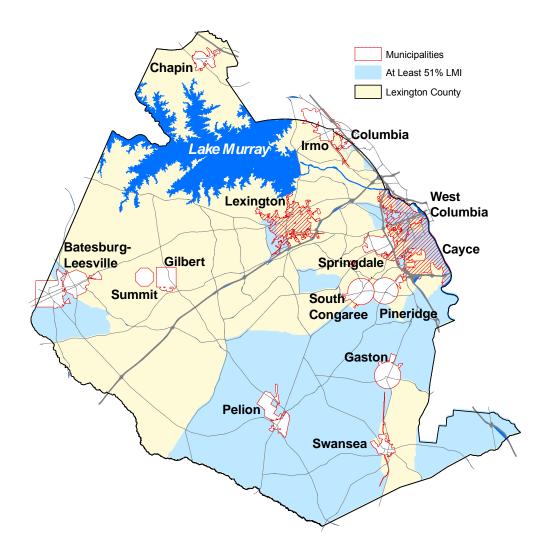
6/29/11

Technical Assistance Meeting Town of Springdale

GEOGRAPHIC DISTRIBUTION

For the 2010 Program Year, Lexington County's CDBG program provided funds for projects primarily benefiting low and moderate income residents of unincorporated Lexington County and the participating cites of Cayce, West Columbia, Batesburg-Leesville, Chapin, Gaston, Gilbert, Irmo, Lexington, Pelion, Pine Ridge, South Congaree, Springdale, Summit, and Swansea.

During the program year, the County focused its CDBG funds on infrastructure, public facilities, neighborhood revitalization and public services. The County focused its HOME funds on affordable housing projects. The map shown below shows the areas of the County with predominantly LMI Block Groups. The LMI areas are mostly in the rural southern portion of the County. The concentrations of LMI support the County's continued focus on the needs of these rural population areas.



CDBG COMPLETED PROJECTS

The following projects were completed during the program year and their associated performance described on the following pages:

Boiling Springs Water Main Extension
Pine Street Paving
Afterschool Program Scholarships
South Congaree Sewer Study
Sistercare Facility Improvements
Holmes and Alley Street Paving
LICS Cargo Truck Purchase
Work Activity Storage Units

Boiling Springs Water Main Ex	tension	HUD Activity Number: 43		
CDBG funds were used to provide public water service to residents along Boiling Springs Road from Pond Branch Road to Highway 6, a low and moderate income area of the County. The project included the extension of approximately 27,000 linear feet of twelve inch water main and one booster pump station.				
Total Expenditures: \$400,000.00	Matrix Code: 03J – Water/Se	ewer Improvements		
Objective: Suitable Living environment				
Outcome: Availability/Accessibility Sustainability				
	Accomplishment Data:			
Proposed Type: People		Proposed Units: 3,545		
Actual Type: People		Actual Units: 3,545		
Total Benefiting for Program Year: 3,535				
With Improved Access to this Type of Public Facility: 3,535				

Pine Street Paving		HUD Activity Number: 46
CDBG funds were used to pave a dirt road, Pine Street, located in the Town of South Congaree. The surrounding streets in this area have been paved for several years. The project provides a safe, dependable road surface in this area and improved conditions for emergency vehicles, buses and other traffic.		
Total Expenditures: \$108,868.02 Matrix Code: 03K – Street I		nprovements
Objective: Suitable Living Environment		
Outcome: Availability / Accessibility Sustainability		
A	Accomplishment Data:	
Proposed Type: People (General)		Proposed Units: 1,349
Actual Type: People (General)		Actual Units: 1,349
Total Benefiting for Program Year: 1,349		
With Improved Access to this Type of	Public Facility: 1,349	

South Congaree Sewer Study	HUD Activity Number: 50		
CDBG funds were used to conduct a comprehensive study of extending public sewer service to the Town of South Congaree. The Town is currently utilizing septic tank systems for sewer needs. The study included an assessment of the Town's need for sewer service, potential solutions, and potential costs.		papage (G) - Leanger Courty	
Total Expenditures: \$44,000.00	Matrix Code: 20 Planning		
Objective: Suitable Living Environme			
Outcome: Availability/Accessibility			
	Accomplishment Data:		
Proposed Type: N/A		Proposed Units: N/A	
Actual Type: N/A		Actual Units: N/A	
Total Benefiting for Program Year: N/A			
Now Have Enhanced Suitable Living E	nvironment: N/A		

Sistercare Facility Improvement	nts	HUD Activity Number: 80		
CDBG funds were used to construct a handicap accessible sidewalk to connect two domestic violence shelters, make repairs to a fence and porch of one of the shelters, construct a storage new building, and to add a storage room and pantry to one of the shelters.		Sistercare		
Total Expenditures: \$35,568.00 Matrix Code: 03 Public Faci		ities and Improvements		
Objective: Suitable Living Environme	Objective: Suitable Living Environment			
Outcome: Availability/Accessibility				
#	Accomplishment Data:			
Proposed Type: Public Facilities		Proposed Units: 2		
Actual Type: Public Facilities		Actual Units: 2		
Total Benefiting for Program Year: 407				
With Improved Access to this Type of Public Facility: 407				

Babcock Work Activity Storage	HUD Activity Number: 81		
CDBG funds were used to purchase two freight containers to secure storage of lawn maintenance equipment and supplies at the Three Fountains and Batesburg-Leesville Work Activity Centers.			
Total Expenditures: \$4,120.00	Matrix Code: 05 Public Servi	ces	
Objective: Create Suitable Living Environments			
Outcome: Sustainability			
Accomplishment Data:			
Proposed Type: People (General)		Proposed Units: 2	
Actual Type: People (General)		Actual Units: 2	
Total Benefiting for Program Year: 20			
With Improved Access to Service or Benefit: 20			

LICS Cargo Truck Purchase CDBG funds were used to purchase a cargo truck to substantially improve receiving, sorting, and distribution of food and emergency services to Lexington County residents. The cargo truck will increase the agency's capacity to provide services to low-to moderate-income residents.		HUD Activity Number: 85		
Total Expenditures: \$26,357.00	Matrix Code: 05 Public Servi	ces		
Objective: Suitable Living Environment				
Outcome: Enhance Suitable Living Environment through Improved Accessibility				
Accomplishment Data:				
Proposed Type: People (General)		Proposed Units: 5,600		
Actual Type: People (General)		Actual Units: 3,038		
Total Benefiting for Program Year: 3,038				
With Improved Access to Service or Benefit: 3,038				

Lexington County, South Carolina Program Year 2010 Consolidated Annual Performance and Evaluation Report

Holmes & Alley Street Paving	HUD Activity Number: 172		
CDBG funds were used to pave Holmes, Alley, and Brown Streets, three dirt roads, in the City of West Columbia. The surrounding streets in this area have been paved for several years. The project provides a safe, dependable road surface in this area and improved conditions for residents and emergency vehicles.			
Total Expenditures: \$30,225.84 Matrix Code: 03 Public Fac	ilities and Improvements		
Objective: Suitable Living Environment			
Outcome: Availability / Accessibility			
Accomplishment Data:			
Proposed Type: People (General)	Proposed Units: 20		
Actual Type: People (General)	Actual Units: 15		
Total Benefiting for Program Year: 15			
Now Have New Access to this Type of Public Facility: 20			

Afterschool Program Scholarships	HUD Activity Number: 180			
CDBG funds were used to provide funding for 30 low and moderate income children to attend the Lexington Family YMCA Adventure Afterschool Program. The YMCA's Afterschool Program provides childcare and activities include homework assistance, educational activities, character development and recreation.				
Total Expenditures: \$56,730.00 Matrix Code: 05D Youth S	ervices			
Objective: Suitable Living Environment				
Outcome: Sustainability				
Accomplishment Data:				
Proposed Type: People (General)	Proposed Units: 30			
Actual Type: People (General)	Actual Units: 61			
Total Benefiting for Program Year: 61				
Now Have New Access to this Type of Public Services: 61				

Lexington County, South Carolina Program Year 2010 Consolidated Annual Performance and Evaluation Report

CDBG CONTINUED PROJECTS

The following projects were continued into the new program year and are described on the following pages:

Gibson Road Sidewalk				
GIDSOII KOau Sidewalk				
State Street Streetscaping Phase III				
Leica Lane Affordable Housing				
Triangle City Façade Improvements				
State Street Streetscaping Phase IV				
Oak Street Sidewalk				
George Street Sidewalk				
Keeping Every Youth Safe Program				
Minor Home Repair Program				
Demolition & Clearance Program				
Pelion Family Practice				
BL Empowerment Center Building Renovations				
Brookland Pediatrics Center Extension				
North Oak Street Sidewalk				
Leaphart Place Community Building Renovation				
Rural Mobile Food Pantry				

GIBSON ROAD SIDEWALK TOWN OF LEXINGTON

HUD Activity Number: 44

Description

CDBG funds will construct a sidewalk in the Town of Lexington along the eastbound lane of Gibson Road from Augusta Highway (US 1) at Ben Satcher Ford to South Lake Drive (Highway 6). The sidewalk will provide LMI households with adequate and dependable facilities where none are currently present.



Eligibility Citation:	570.2	01 (c)	Funding: CDBG 2008: \$395,0		
National Objective:	570.2	08 (a) (1) Low Mod Area	Tota	al: \$395,000	
HUD Matrix Code:	03L- 9	Sidewalks	Expenditure	es	
Location:		Road between US 1 and Lake Drive	to Dat	e: \$353,353.10	
Priority Need:	Ensure adequate and safe infrastructure to meet basic needs of residents.				
Accomplishment	People	People (General): 807 Will Have New Access to this Type of Public Facility or			
Туре:	Infrastructure Improvement				
Objective:	Create	Create Suitable Living Environment			
Outcome:	Availat	Availability/Accessibility			
Beneficiaries:		Completion	Completion Date:		
This project will serve Census Tract 021013, Block Group		· · ·	1.1	ine 30, 2011	
The total population of th	e total population of this area is 1,373 with 61.59% LMI.		ine 50, 2011		
Accomplishments to D	to Date: Construction completed				
Current Status:	Status: Project completed; pending f		nal invoice the from Town		
Administered by:	Central Midlands Council of Governments		overnments		

STATE STREET STREETSCAPING PHASE III **CITY OF CAYCE**

HUD Activity Number: 45

Description

This project in the City of Cayce is part of a larger streetscaping effort for State Street, which began in 2001. This phase of the project will include replacing substandard sidewalks/ curb/gutter, installing landscaping and lighting, and upgrading the substandard water main along State Street from Poplar Street to Michaelmas Avenue.



Eligibility Citation:	570.20	91 (c)	Funding: CDBG 2008:	\$206,249	
National Objective:	570.20	8 (a) (1) Low Mod Area	Total:	\$206,249	
HUD Matrix Code:	03K – 3	03K – Street Improvements			
Location:		treet from Poplar Street to mas Avenue in the City of	Expenditures to Date:	\$13,290	
Priority Need:	Ensure	Ensure adequate and safe infrastructure to meet basic needs of residents.			
Accomplishment Type:		People (General): 542 Will Have Improved Access to this Type of Public Facility or Infrastructure Improvement			
Objective:	Create	Create Suitable Living Environment			
Outcome:	Availabi	Availability/Accessibility			
Beneficiaries:	-		Completion Date:		
This project will serve Census Tract 020201, Block Groups 1. The total population of this area is 542 with 57.9% LMI.		By or before September 30, 2011			
Accomplishments to Da	complishments to Date: Awarded construction contr		ract		
Current Status:	Construction underway				
Administered by:		Central Midlands Council of Governments			

TRIANGLE CITY FAÇADE IMPROVEMENTS CITY OF WEST COLUMBIA

HUD Activity Number: 55

Description

CDBG will provide funds for façade West Columbia improvements to businesses located along a 2-block area along the east side of 12th Street, from B Avenue to D Avenue. There are currently 19 businesses within the project area. This grant will be used for façade improvements to include painting, new awnings, walkway and signage lighting, and more uniform signage.



Eligibility Citation:	570.2	02	Funding: CDBG 2008:	\$220,000
National Objective:	570.2	08 (a) (1) Low Mod Area	Total:	\$220,000
HUD Matrix Code:		Rehab; Pub./PriOwned n. Indus.	Expenditures	
Location:	Triang	e City area of West Columbia	to Date:	\$162,868.45
Priority Need:		t and provide assistance to non se or retain employment opport.		es that create,
Accomplishment Type:	Busine	ss: 19 Facades/Buildings Rehabi	litated	
Objective:	Creatir	ng Economic Opportunities		
Outcome:	Availat	pility/Accessibility		
Beneficiaries:			Completion Date:	
This project will serve the City of West Columbia. The total population of the City is 17,734 with 52.50% LMI.			By or before August 31, 2011	
Accomplishments to	Date:	Project scope was revised to ir	nclude additional façade ir	mprovements
Current Status:		Activity underway for additiona	al building	
Administered by:		City of West Columbia		

LEICA LANE AFFORDABLE HOUSING HABITAT FOR HUMANITY

HUD Activity Number: 57

Description

CDBG funds will purchase five (5) lots on Leica Lane in the Bellemeade subdivision near West Columbia. These lots will be used to build five (5) single-family houses that will be sold to lowincome households in need of affordable housing. Habitat has previously built seven (7) houses in the project area, all of which are now occupied by homeowners. Since this project is HOME Program eligible, the additional nonfederal funding will be used toward match requirements for the County's HOME Program.



Eligibility Citation:	570.201(a)	Funding: CDBG 2008:	\$60,449		
National Objective:	570.208(a)(3) Housing Activities	Total:	\$60,449		
HUD Matrix Code:	01 – Acqı	isition of Real Property	Expenditures to Date:	\$60,449		
Location:	Leica Lane	in Lexington County				
Priority Need:	Provide an	Provide and/or support adequate, safe and affordable housing.				
Accomplishment Type:	Housing ur	Housing units: 5 Affordable Units				
Objective:	Provide De	ecent Affordable Housing				
Outcome:	Affordabilit	Ţ				
Beneficiaries:	4		Completion Date:			
This project has benefit households included 10		LMI households to date. The By or before April		l 30, 2012		
Accomplishments to Date:		Construction of four (4) lots has been completed and sold to four (4) LMI households,				
Current Status:		Construction of the fifth lot	should be by Spring 2012			
Administered by:		Central SC Habitat for Huma	anity			

STATE STREET STREETSCAPING PHASE IV **CITY OF CAYCE**

HUD Activity Number: 77

Description

This project in the City of Cayce is part of a larger streetscaping effort for State Street, which began in 2001. This phase of the project will include replacing substandard sidewalks/curb/gutter, installing landscaping and lighting, and upgrading the substandard water main along State Street from Michaelmas Avenue to Karlaney Avenue.



Eligibility Citation:	570	201 (c)	Fundin	g: CDBG 2009:	\$266,774
National Objective:	570	208 (a) (1) Low Mod Area		Total:	\$266,774
HUD Matrix Code:	03K	- Street Improvements	E	xpenditures	
Location:	Aven	e Street from Michaelmas ue to Karlaney Avenue in the of Cayce.		to Date:	\$63,005.30
Priority Need:	Ensu	re adequate and safe infrastruc	ture to m	eet basic needs o	f residents.
Accomplishment Type:		le (General): 542 Will Have Imp frastructure Improvement	proved Ac	cess to this Type	of Public Facility
Objective:	Crea	te Suitable Living Environment			
Outcome:	Avail	ability/Accessibility			
Beneficiaries:				Completion Dat	te:
This project will serve Ce total population of this ar		ract 020201, Block Groups 1. T 542 with 57.9% LMI.	⁻ he	By or before Sept	tember 30, 2011
Accomplishments to D	ate:	Awarded construction contract	t		
Current Status:					
Administered by:		Central Midlands Council of Go	overnmen	ts	

OAK STREET SIDEWALK TOWN OF BATESBURG-LEESVILLE

HUD Activity Number: 78

Description

CDBG funds will construct a sidewalk in the Town of Batesburg-Leesville on Oak Street, southward from Highway 1 to Howard Street. The sidewalk will provide low- and moderate-income households with adequate and dependable facilities where none are currently present.



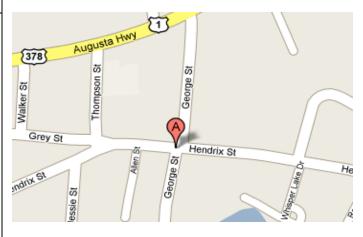
Eligibility Citation:	570.2	201 (c)	Funding: CDBG 2009:	\$165,640	
National Objective:	570.2	208 (a) (1) Low Mod Area	TOTAL:	\$165,640	
HUD Matrix Code:	03L–	Sidewalks	Expenditures to Date:	\$15,366	
Location:		treet, southward from ay 1 to Howard Street			
Priority Need:	Ensur	e adequate and safe infrastruc	ture to meet basic needs o	of residents.	
Accomplishment Type:		e (General): 500 Will Have Nev tructure Improvement	v Access to this Type of Pu	ublic Facility or	
Objective:	Create	e Suitable Living Environment			
Outcome:	Availa	bility/Accessibility			
Beneficiaries:	-		Completion Date:		
This project will serve Census Tract 021402, Block Group 4. The total population of this area is 500 with 54.2% LMI.			By or before November 30, 2011		
Accomplishments to Date: Pre-construction conference			neld		
Current Status: Construction underway					
Administered by:	Central Midlands Council of Governments				

GEORGE STREET SIDEWALK TOWN OF LEXINGTON

HUD Activity Number: 79

Description

CDBG funds will construct a sidewalk in the Town of Lexington along the George Street from Augusta Highway, down Hendrix Street next to Lexington Intermediate School, and end at Gibson Pond Road across from the Lexington County Sheriff's Department. The sidewalk will provide lowand moderate-income households with adequate and dependable facilities where none are currently present.



Eligibility Citation:	570.20	1 (c)	Fu	Inding: CDBG 2009:	\$126,500
National Objective:	570.20	8 (a) (1) Low Mod Area		Total:	\$126,500
HUD Matrix Code:	03L– S	idewalks		Expenditures to Date:	\$19,201.75
Location:	George Gibson	Street from Augusta Hwy to Road			
Priority Need:	Ensure a	adequate and safe infrastruct	ure	to meet basic needs of r	esidents.
Accomplishment Type:		(General): 838 Will Have New ucture Improvement	Acc	ess to this Type of Publi	ic Facility or
Objective:	Create S	Suitable Living Environment			
Outcome:	Availabi	lity/Accessibility			
Beneficiaries:	-			Completion Date:	
	act 021013, Block Group 2 an rea is 838 with 61.4% LMI.	d	By or before Decem	ber 31, 2011	
Accomplishments to	Construction contract execut	executed			
Current Status:	Construction activity underway, pending grant extension request				
Administered by: Central Midlands Council of Governments				ernments	

KEEPING EVERY YOUTH SAFE PROGRAM TOWN OF LEXINGTON

HUD Activity Number: 82

Description

CDBG funds will be used for operational support of the Keeping Every Youth Safe (KEYS) afterschool program. The KEYS Program provides afterschool educational, life skills and safety programming for youth in high risk areas in the Town. The program also provides positive role models and helps the youth develop academic and job skills.



Eligibility Citation:	570.2	01 (e)	Funding: CDBG 2009:	\$111,305		
National Objective:	570.2	08 (a) (2) Limited Clientele	Total:	\$111,305		
HUD Matrix Code:	05D –	Youth Services	Expenditures to			
Location:	Lexing	on Improvement League Facility	Date:	\$93,549.77		
Priority Need:		Establish or support programs that provide needed public services and/or increase the level of service provided by existing programs.				
Accomplishment Type:	People Benefit	(General): 50 Will Have New or Co	ontinuing Access to a Se	ervice or		
Objective	Create	Suitable Living Environment				
Outcome:	Sustair	ability				
Beneficiaries:	•		Completion Date:			
This project will serve 50 low-and rages 5-13.		I moderate-income at-risk youth By or before June 30, 201		2 30, 2011		
Accomplishments to D	ate:	Program completed for the school year;				
Current Status: Project completed; pending fi		Project completed; pending final	I invoice the from Town			
Administered by:		Town of Lexington				

MINOR HOUSING REPAIR PROGRAM					
		HUD Activity			
Description					
This project is to ass income homeowners their home. The plan Year is to assist appro homeowners. The tot per household will not	with min for the 2 oximately al amount	or repairs to 2010 Program twenty-seven of assistance			
Eligibility Citation:	570.202			Funding: CDBG 2009:	\$575,000
National Objective:	570.208	(a)(2) Housing		Total:	\$575,000
HUD Matrix Code:	14A — Rehab; Single-Unit Residential		Expenditures to Date:	\$440,058	
Location:	LMI house	eholds in Lexingt	on County		<i><i></i><i></i></i>
Priority Need:	Provide ar	nd support adequ	uate, safe a	and affordable housing.	
Accomplishment Type:	Housing u	nits: 27 Units M	oved from S	Substandard to Standard (L	ocal Code)
Objective:	Create Su	itable Living Env	ironment		
Outcome:	Availability	y/Accessibility			
Beneficiaries:	•			Completion Date:	
This project will serve approximately 70 low- and income homeowners in the County.			oderate-	By or before Decem	ber 30, 2011
Accomplishments to Date: 51 homes were repaired during the program year					
Current Status: Program underway					
Administered by: Lexington County Community Development Grant Programs Staff					

DEMOLITION AND CLEARANCE PROGRAM

HUD Activity Number: 87

Description

This project will help eliminate slum and blighted structures in Lexington County through the removal of derelict mobile homes, dilapidated single-family units and unsafe structures within the County.



570.20	1(d)	Fund	ing: CDBG 2009:	\$25,000	
			Total:	\$25,000	
04 – Cl	earance and Demolition		Expenditures to Date:	\$4,600	
Lexingt	con County				
		•	•	s or increase	
Housin	g units: 10 Demolished				
Create	Suitable Living Environment				
Sustain	ability				
			Completion Date:		
				ber 30, 2011	
ate:	4 derelict mobile homes have been demolished				
•			'ay		
Lexington County Community Development Grant Programs Staff				ms Staff	
	570.20 Spot Ba 04 – Cl Lexingt Establis the lev Housin Create Sustain	Spot Basis 04 – Clearance and Demolition Lexington County Establish or support programs that the level of service provided by exis Housing units: 10 Demolished Create Suitable Living Environment Sustainability ow and moderate homeowners and the County. ate: 4 derelict mobile homes ha Program underway	570.208(b)(2) Slums or Blight on a 570.208(b)(2) Slums or Blight on a Spot Basis 04 – Clearance and Demolition Lexington County Establish or support programs that provide the level of service provided by existing pro Housing units: 10 Demolished Create Suitable Living Environment Sustainability ow and moderate homeowners and the County. ate: 4 derelict mobile homes have been Program underway	570.208(b)(2) Slums or Blight on a Spot Basis CDBG 2009: Total: 04 - Clearance and Demolition Expenditures to Date: Lexington County Establish or support programs that provide needed public services the level of service provided by existing programs. Housing units: 10 Demolished Create Suitable Living Environment Sustainability Completion Date: bw and moderate homeowners and the County. By or before Decem ate: 4 derelict mobile homes have been demolished	

PELION FAMILY PRACTICE EAU CLAIRE COOPERATIVE HEALTH

HUD Activity Number: 173

Description

CDBG funds will be used for construction of a 5,500 square feet family health center in the Town of Pelion. The health center will provide primary health care to low and moderate income residents.



Eligibility Citation:	570.2	201 (c)	Funding: CDBG 2010:	\$703,665
National Objective:	570.2 Clien	208 (a) (2) Limited tele	TOTAL:	\$703,665
HUD Matrix Code:	03P-	· Health Facilities	Expenditures to Date:	\$541,060.84
Location:	Fish H	latchery Road, Pelion, SC		
Priority Need:		e adequate and dependable pu and essential needs and servic		to provide for
Accomplishment Type:		e (General): 2,500 Will Have N structure Improvement	ew Access to this Type of	Public Facility or
Objective:	Creat	e Suitable Living Environment		
Outcome:	Availa	bility/Accessibility		
Beneficiaries:	-		Completion Date:	
The project will benefit	2,500 p	ersons of which 95% are LMI. By or before September 30, 2011		
Accomplishments to I	Date:	Environmental review completed; Executed construction contract		
Current Status:		Construction underway; Grand opening scheduled for September 2011		
Administered by: County of Lexington Community Development Grant Programs St			ograms Staff	

BL EMPOWERMENT CENTER BUILDING RENOVATIONS BROOKLAND CENTER FOR COMMUNITY ECONOMIC CHANGE

HUD Activity Number: 174

Description

CDBG funds will be used to renovate the Brookland-Lakeview Empowerment Center so that it can be used for senior and youth programs, community outreach events, and training and support for small business development.



Eligibility Citation:	570.2	201 (c)	Funding: CDBG 2010:	\$165,480	
National Objective:	570.2	208 (a) (1) Low Mod Area	TOTAL:	\$165,480	
HUD Matrix Code:	03E-	Neighborhood Facilities	Expenditures to Date:	\$0.00	
Location:	1218	Batchelor St., West Columbia			
Priority Need:		lish or support programs that p se the level of service provided		s and/or	
Accomplishment Type:		e (General): 500 Will Have Nev tructure Improvement	v Access to this Type of Publi	c Facility or	
Objective:	Create	e Economic Opportunities			
Outcome:	Availa	bility/Accessibility			
Beneficiaries:	•		Completion Date:		
The project will benefit 500 LMI persons.			By or before June 30, 2012		
Accomplishments to Dat	te:	Executed grant administration contract			
Current Status:		Environmental review underway			
Administered by: Brookland Center for Community and Economic Change					

BROOKLAND PEDIATRICS CENTER EXTENSION EAU CLAIRE COOPERATIVE HEALTH CENTERS, INC.

HUD Activity Number: 175

Description

CDBG funds will be used to construct 1,000 square feet of additional clinical space at the Brookland Community Pediatrics Center. The additional space will allow the Center to increase services to low and moderate income patients.



Eligibility Citation:	570.20	1 (c)	Funding: CDBG 2010:	\$125,000		
National Objective:	570.20 Cliente	8 (a) (2) Limited le	Total:	\$125,000		
HUD Matrix Code:	03P– H	lealth Facilities	Expenditures to Date:	\$0.00		
Location:	500 Nor	th 12 th St., West Columbia				
Priority Need:		h or support programs that protection that protection that protection of service provided	•	es and/or		
Accomplishment Type:	•	(General): 1,000 Will Have Ne ucture Improvement	w Access to this Type of Pu	blic Facility or		
Objective:	Create S	Suitable Living Environment				
Outcome:	Availabi	lity/Accessibility				
Beneficiaries:			Completion Date:			
The project will benefit	1,000 pe	rsons of which 95% are LMI.	By or before June	30, 2012		
Accomplishments to	Date:	Executed subrecipient agree	Ibrecipient agreement			
Current Status:	ent Status: Environmental review underway					
Administered by:		Eau Claire Cooperative Healt	Eau Claire Cooperative Health Centers, Inc.			

NORTH OAK STREET SIDEWALK TOWN OF BATESBURG-LEESVILLE

HUD Activity Number: 176

Description

CDBG funds will construct 420 feet of ADA compliant sidewalk in the Town of Batesburg-Leesville along North Oak Street, between U.S. Highway 1 and West Railroad Avenue



Eligibility Citation:	570.2	201 (c)	Funding: CDBG 2010:		\$99,388	
National Objective:	570.2	208 (a) (1) Low Mod Area		TOTAL:	\$99,388	
HUD Matrix Code:	03L-	Sidewalks		Expenditures to Date:	\$1,370	
Location:		Oak Street from US Highway thward to West Railroad				
Priority Need:	Ensur	e adequate and safe infrastruct	ture to	meet basic needs of re	esidents.	
Accomplishment Type:		e (General): 4,581 Will Have N structure Improvement	ew Acc	ess to this Type of Pub	olic Facility or	
Objective:	Create	e Suitable Living Environment				
Outcome:	Availa	Availability/Accessibility				
Beneficiaries:	-		Co	mpletion Date:		
The project will benefit	4,581 p	bersons of which 55.4% are LMI. By or before June 30, 2012			30, 2012	
Accomplishments to Date:		Executed engineering contract				
Current Status:		Preparation of bid specifications in progress				
Administered by: Central Midlands Cou			overnn	nents		

LEAPHART PLACE COMMUNITY BUILDING RENOVATION GROWING HOME SOUTHEAST, INC.

HUD Activity Number: 177

Description

CDBG funds will construct 320 square feet of additional space to create a community center at Leaphart Place. The community center will allow Growing Homes Southeast to offer needed services and programs to the community.



Eligibility Citation:	570.2	2 01 (c)	Funding: CDBG 2010: \$45,6		
National Objective:	570.2	208 (a) (1) Low Mod Area	TOTAL:	\$45,621	
HUD Matrix Code:	03E-	Neighborhood Facilities	Neighborhood Facilities Expenditures to Date:		
Location:	2815	Leaphart Rd., West Columbia			
Priority Need:	Establish or support programs that provide needed public services and/or increase the level of service provided by existing programs.				
Accomplishment Type:	People	eople (General): 100 Will Have New Access to this Type of Public Facility			
Objective:	Create	Create Suitable Living Environment			
Outcome:	Availability/Accessibility				
Beneficiaries:			Completion Date:		
The project will benefit	The project will benefit 100 LM				
Accomplishments to I	Date:	Environmental review complete; Advertised invitation for bid			
Current Status: Negotiating bid price with contractor					
Administered by:		Growing Home Southeast, Ind	С.		

RURAL MOBILE FOOD PANTRY HARVEST HOPE FOOD BANK

HUD Activity Number: 179

Description

CDBG funds will be used to purchase a refrigerated truck to transport mobile food pantries in Lexington County. The mobile food pantry will be used to distribute food to low and moderate income neighborhoods and to pick up donated food from wholesalers, retailers, and manufacturers.



Eligibility Citation:	570.20	201 (e) Funding: CDBG 2010:		\$135,000		
National Objective:	570.20 Cliente	8 (a) (2) Limited le	Total:	\$135,000		
HUD Matrix Code:	035– P	ublic General Services	Expenditures to Date:	\$54,019		
Location:	Lexingto	on County				
Priority Need:	Establish or support programs that provide needed public services and/or increase the level of service provided by existing programs.					
Accomplishment Type:	People (General): 5,100 Will Have New Access to this Type of Public Service					
Objective:	Create Suitable Living Environment					
Outcome:	Availability/Accessibility					
Beneficiaries: Completion Date:						
The project will benefit 5,100 LMI persons.		By or before August 31, 2011				
Accomplishments to Date: Procured mobile food par		Procured mobile food pantry	y truck purchase and paid deposit			
Current Status:	Current Status: Awaiting final delivery of the truck					
Administered by: Harvest Hope Food Bank						

HOME CONTINUED PROJECTS

The following projects were continued into the new program year and are described on the following pages:

Homeownership Assistance Program

HOME Rehabilitation Program

Community Housing Development Organization

Homeownership Assistance Program						
COUNTY OF LEXINGTON						
HUD Project Number: 11						
Description						
The Homeownersh provided down pay closing costs assis homebuyers. The provided was \$5,00	ment assi tance to amount	stance and/or LMI first-time of assistance				
Eligibility Citation:	92.205 (a) (1)	Funding: HOME 2010:	\$200,000		
Location:	Througho County	ut Lexington	Expenditures to Date:	\$131,680		
Priority Need:	Provide a	ide and/or support adequate, safe and affordable housing.				
Objective:	Provide d	Provide decent housing				
Outcome(s):	Affordability					
Outcome Units:	27					
Beneficiaries:						
To date, there have been 48 beneficiaries to date. By or before December 31, 2011						
	Accomplishments to Date: 27 Households benefited within the program year.					
Comment Chatron		Current Status: Program underway				
Administered by:		County of Lexingto				

HOME REHABILITATION COUNTY OF LEXINGTON

HUD Project Number: 13

Description

These projects assist low and moderate income, disabled, and/or elderly homeowners with qualifying repairs to their primary residence. Funds are being used to assist homeowners with significant repair needs. Dependent upon the types and costs of repairs requested. Repair amounts for each home typically do not exceed \$20,000, with limited assistance above \$20,000 in certain circumstances.



Eligibility Citation:	92.205 (a) (1)	·	Funding: HOME 2009:	\$171,033
Location:	Throughout Lexington Cou	nty	Expenditures to Date:	\$293,674.07
Priority Need:	Provide and/or support ade	equate, safe ar	nd affordable housing.	
Objective:	Provide decent housing	rovide decent housing		
Outcome(s):	Affordability			
Outcome Units:	15			
Beneficiaries:			Completion Date:	
To date, there have been 33 beneficiaries to			By or before December 31, 2011	
Accomplishments to	Date: Fifteen (15) ho	mes complete	d within the program y	ear.
Current Status: Program underway				
Administered by: County of Lexington				

COMMUNITY HOUSING DEVELOPMENT ORGANIZATIONS COUNTY OF LEXINGTON

HUD Project Number: 22

Description

At least 15% of the County's HOME funds must be set aside for organizations which are designated by the County of Lexington as Community Housing Development Organizations (CHDO). Funding allocated for CHDOs may be used for eligible development activities that promote affordable housing activities that are owned, developed, or sponsored by CHDOs. The County of Lexington has certified CHDOs to assist the Community Development Department in accomplishing the goals and objectives of the HOME Program. Staff will continue to see and meet with non-profit organizations desiring to become certified as a County CHDO.



Eligibility Citation:	92.205 (a	a) (1)	Fund	ding: HOME 2009: \$	200,000
Location:	Throughou County	ıt Lexington		Expenditures to Date: \$86	5,803.28
Priority Need:	Provide an	Provide and/or support adequate, safe and affordable housing.			
Objective:	Provide de	Provide decent housing			
Outcome(s):	Affordability				
Outcome Units:	Build 2 new affordable housing units				
Beneficiaries:				Completion Date:	
This project will provide two (2)) new housing units for By or before December 31, 2011			
two (2) households.	-				
Accomplishments to Date: Construction			of one unit complete, with 5 LMI beneficiaries.		
Current Status:	Second unit is currently under construction with buyer selected.				
Administered by:		County of Lexington and Carolina Community Development Organization			

Affirmatively Furthering Fair Housing

Under the South Carolina Fair Housing Law enacted in 1989, it is unlawful to refuse to sell, rent or finance a dwelling on the basis of race, color, religion, sex, familial status, national origin, or handicap. The Fair Housing Law applies to apartments, houses, mobile homes and vacant lots to be used for housing. With few exceptions, anyone who has control over residential property and real estate financing must adhere to these regulations. This includes rental managers, property owners, real estate agents, landlords, banks, developers, builders, and individual homeowners who are selling or renting their property.

The South Carolina Human Affairs Commission (SCHAC) is the agency that enforces the South Carolina Fair Housing Law and has the authority to investigate complaints, subpoena witnesses, issue orders, hold hearings and enforce findings. HUD has also designated the SCHAC as the Fair Housing Enforcement agency to address complaints filed in South Carolina relative to the Federal Fair Housing Law. The SCHAC is composed of fifteen members, with two members from each Congressional District appointed by the Governor, with the advice and consent of the Senate, and three members at-large appointed by the Governor.

In accordance with applicable statutes and the regulations governing the CDBG and HOME programs, the County conducted an update in 2010 to analysis of impediments to fair housing choice within the County, has taken appropriate actions to overcome the effects of any impediments identified through that analysis, and has maintained records reflecting that analysis and actions taken. The purpose of the Analysis was to identify barriers to housing choice and recommend strategies for affirmatively furthering fair housing.

The Analysis of Impediments identified multiple, often interrelated, areas of need. These impediment issues emerged from an extensive review of policies and practices in the public and private sectors, interviews with key service providers, and an examination of socio-economic data. The eight (8) identified impediment issues and accomplishments made during the program year to address them are as follows:

IMPEDIMENT ISSUES

Impediment 1: Need to Develop Substantive Fair Housing Initiatives

The County has established a web page which includes general information on Fair Housing and Equal Opportunity. This web page provides various links to agencies that enforce fair housing rights. The County sponsored an Energy Expo and Fair Housing Event in April of 2011 to provide information on the fair housing laws. This event also included a Fair Housing presentation, offering an opportunity for citizen questions.

Impediment 2: Market Availability

The HOME Investment Partnerships Program has funded new construction affordable housing projects with a designated Community Housing Development Organization (CHDO) for homeownership. The County has also started the process for a rental project to increase the supply of affordable, safe and decent housing in the area. Both the CDBG and HOME funds have been utilized to make owner-occupied housing handicap accessible.

<u>Impediment 3</u>: Need for Financial Education and Literacy in Homeownership and Rental Housing

The Homeownership Assistance Program requires homebuyer education for all applicants. This course material includes information regarding financial education in preparation for purchasing a home. It also includes information regarding Housing Rights.

<u>Impediment 4</u>: Potential Protected Class Discrimination in Homebuyer Lending Market

The County continues to meet with lenders and realtors regarding the available programs for potential homebuyers. The County has participated in several workshops for lenders and realtors.

Impediment 5: Limited Public Transportation

The County has been involved with planning meetings regarding public transportation, including the annual Transit Summit Meeting. The County continues to research opportunities to address the limited transportation in the County.

<u>Impediment 6</u>: Steering and Blockbusting

The County has met with realtors to discuss the Homeownership Program and the Fair Housing rights of participants. In addition, the housing education requirement for the program educates homebuyers of their rights against steering and blockbusting.

ACCOMPLISHMENTS DURING THE PROGRAM YEAR

Energy Expo and Fair Housing Event – The County of Lexington sponsored an Energy Efficiency and Fair Housing Expo in partnership with the City of Columbia and Richland County. The Expo provided information related to energy efficiency and Fair Housing. A Fair Housing presentation was provided for attendees as well as various booths with Fair Housing related materials.

Fair Housing Information Center – Fair housing awareness is an ongoing effort of the County's Grant Programs Division staff. The CDBG and HOME programs continue to maintain a fair housing information center within the Community Development Department. This library of information includes the following:

Title	Source
Fair Housing, Equal Opportunity for All	HUD
Borrowing Basics, What you don't know can hurt you	Fannie Mae
100 Q & A About Buying a New Home	HUD
Knowing and Understanding Your Credit	Fannie Mae
Homebuyers Vocabulary	HUD
Fair Housing is the Law in SC	SC Human Affairs Commission
Notice on Predatory Lending Law in SC	State of SC
Guide to Single Family Home Mortgage Insurance	HUD
Rehab a home with HUD's 203(k)	HUD
Firewise Communities	State of SC
Empowerment Center Brochure	City of West Columbia
Basic Services Handbook	Cooperative Ministry
Pink & Blue Family Resource Directory	Family Services Center

Lexington County Fair Housing Library

FAIR HOUSING AND RELATED ACTIVITIES

JULY 2010

7/13-14/10

HUD Uniform Relocation Act Training HUD Regional Office Atlanta, GA Value of Staff Time and Expenses: \$1,000

7/22/10

Lexington Interfaith Community Services Homelessness Prevention and Rapid Re-housing Monitoring Value of Staff Time and Expenses: \$200

7/27-29/10

HUD Lead Based Paint Training Jacksonville, FL Value of Staff Time and Expenses: \$1,000

AUGUST 2010

8/4-6/10

HUD Monitoring Homelessness Prevention and Rapid Re-housing HPRP Desk Officer, Office of Special Needs Assistance Programs *Value of Staff Time and Expenses: \$1,000*

8/13/10

Technical Assistance Meeting Central SC Habitat for Humanity Value of Staff Time and Expenses: \$200

HPRP Training Webinar Annual Performance Report 101 Value of Staff Time and Expenses: \$100

8/20/10

HMIS Task Force Meeting Midlands Area Consortium for the Homeless Value of Staff Time and Expenses: \$100

8/25/10

Grant Programs Division Public Hearing Consolidated Annual Performance and Evaluation Report (CAPER) *Value of Staff Time and Expenses: \$1,000*

8/31/10

Central SC Habitat for Humanity Leica Lane Affordable Housing Project Monitoring Value of Staff Time and Expenses: \$200

SEPTEMBER 2010

9/2/10

Lexington Interfaith Community Services Cargo Truck Purchase Project Monitoring Value of Staff Time and Expenses: \$200

Technical Assistance Meeting Local Columbia HUD Office Value of Staff Time and Expenses: \$200

9/27-30/10

HMIS HEARTH Act Conference Atlanta, GA *Value of Staff Time and Expenses: \$1,500*

9/28/10

Meeting Russell & Jeffcoat (Chapin Office) Homeownership Assistance Program presentation *Value of Staff Time and Expenses: \$200*

OCTOBER 2010

10/4/10

Application Workshop Lexington County CDBG and HOME Programs Value of Staff Time and Expenses: \$2,500

10/7/10

Annual Meeting SC Community Development Association Value of Staff Time and Expenses: \$600

10/8/10

Quarterly Meeting Regional Community Development Departments Value of Staff Time and Expenses: \$200

HMIS Task Force Meeting Midlands Area Consortium for the Homeless Value of Staff Time and Expenses: \$100

10/20-21/10

Building HOME Training Columbia, SC *Value of Staff Time and Expenses: \$200*

10/21/10

Quarterly Meeting Midlands Area Consortium for the Homeless Value of Staff Time and Expenses: \$100

10/29/10

Grant Programs Division Contractor Workshop Lexington County Administration Building Value of Staff Time and Expenses: \$2,500

NOVEMBER 2010

11/15/10

Planning Meeting Energy Efficiency and Fair Housing Expo Value of Staff Time and Expenses: \$200

HPRP Meeting Local Columbia HUD Office *Value of Staff Time and Expenses: \$200*

11/16/10

SCCDA Board Meeting Municipal Association of South Carolina Value of Staff Time and Expenses: \$100

11/19/10

Monthly Meeting Central Midlands Homeless Coalition Value of Staff Time and Expenses: \$100

11/23/10

Technical Assistance Meeting Columbia Housing Authority Value of Staff Time and Expenses: \$100

11/29/10-12/2/10

HUD Uniform Relocation Act Training Kansas City, MO Value of Staff Time and Expenses: \$1,000

DECEMBER 2010

12/6/10 Sistercare Sistercare Facility Improvement Project Monitoring *Value of Staff Time and Expenses: \$200*

12/7/10

SCCDA Board Meeting Municipal Association of South Carolina Value of Staff Time and Expenses: \$100

> Lexington County, South Carolina Program Year 2010 Consolidated Annual Performance and Evaluation Report

12/10/10

Quarterly Meeting Midlands Area Consortium for the Homeless Value of Staff Time and Expenses: \$100

12/16/10

HPRP Training Webinar Strategies for Achieving Performance and Spending Goals Value of Staff Time and Expenses: \$100

12/20/10

Zion Place Groundbreaking Richland County Community Development CHDO Project Value of Staff Time and Expenses: \$100

JANUARY 2011

1/6/11

EFSP Orientation Meeting United Way of the Midlands Value of Staff Time and Expenses: \$100

1/7/11

HMIS/HPRP Training Cecil Tillis Center Value of Staff Time and Expenses: \$200

1/13/11

CDBG Application Presentations Lexington County Administration Building Value of Staff Time and Expenses: \$1,000

1/18/11

Planning Meeting Energy Efficiency and Fair Housing Expo Value of Staff Time and Expenses: \$200

1/18-21 /11

Winter Policy Meeting National Community Development Association Washington, D.C. *Value of Staff Time and Expenses: \$1,500*

1/20/11

Richland County Partners Workshop Richland County Administration Building Value of Staff Time and Expenses: \$200

1/25/11

Technical Assistance Meeting Central SC Habitat for Humanity Value of Staff Time and Expenses: \$200

1/28/11

Quarterly Meeting Regional Community Development Departments Value of Staff Time and Expenses: \$200

FEBRUARY 2011

2/15/11

Planning Meeting Energy Efficiency and Fair Housing Expo Value of Staff Time and Expenses: \$200

2/16-17/11

SC State Housing Finance and Development Authority Palmetto Affordable Housing Forum Value of Staff Time and Expenses: \$2,000

2/18/11

2012 Budget Briefing Local Columbia HUD Office Value of Staff Time and Expenses: \$200

MARCH 2011

3/7/11

Planning Meeting Energy Efficiency and Fair Housing Expo Value of Staff Time and Expenses: \$200

3/10/11

Quarterly Meeting Regional Community Development Departments Value of Staff Time and Expenses: \$200

3/11/11

HMIS Task Force Meeting Midlands Area Consortium for the Homeless Value of Staff Time and Expenses: \$100

3/17/11

Quarterly Meeting Midlands Area Consortium for the Homeless Value of Staff Time and Expenses: \$100

3/23/11

Technical Assistance Meeting Lexington Interfaith Community Services Value of Staff Time and Expenses: \$200

APRIL 2011

4/5/11

Evaluation Committee Meeting Midlands Area Consortium for the Homeless Value of Staff Time and Expenses: \$100

4/7/11

Lexington Interfaith Community Services Homelessness Prevention and Rapid Re-housing Monitoring Value of Staff Time and Expenses: \$200

4/13/11

Grant Programs Division Public Hearing Annual Action Plan Value of Staff Time and Expenses: \$1,000

4/15/11

Grant Committee Meeting Midlands Area Consortium for the Homeless Value of Staff Time and Expenses: \$100

4/19/11

CHDO Meeting Central SC Habitat for Humanity Value of Staff Time and Expenses: \$100

4/20/11

Community Land Trust Meeting Eau Claire Print Building Value of Staff Time and Expenses: \$200

4/28/11

Richland County Partner Luncheon and Award Ceremony Cecil Tillis Center Value of Staff Time and Expenses: \$200

4/29/11

Lexington County Energy Efficiency and Fair Housing Expo Saluda Shoals River Center Value of Staff Time and Expenses: \$1,000

MAY 2011

5/18-20/11

Annual Meeting SC Community Development Association Value of Staff Time and Expenses: \$1,000

5/2-4/11

HOME 20th Anniversary Conference Washington, DC Value of Staff Time and Expenses: \$1,500

5/13/11

HMIS Task Force Meeting Midlands Area Consortium for the Homeless Value of Staff Time and Expenses: \$100

5/24/11

Site Visit Septic Tank Replacement Program Value of Staff Time and Expenses: \$200

June 2011

6/9/11

Housing Trust Fund Meeting Lexington County Administration Building Value of Staff Time and Expenses: \$200

6/14/11

Transitions Homeless Center Grand Opening Columbia, SC Value of Staff Time and Expenses: \$200

6/16/11

Evaluation Committee Meeting Midlands Area Consortium for the Homeless Value of Staff Time and Expenses: \$100

6/21/11

HUD Grantee Meeting Columbia, SC *Value of Staff Time and Expenses: \$200*

6/22-23/11

HUD IDIS Training New Horizons Computer Learning Center *Value of Staff Time and Expenses: \$400*

Affordable Housing Activities

For Program Year 2010, Lexington County received HOME Investment Partnership Program funds to specifically address affordable housing needs.

Data from the Lexington County Building Inspections and Development Services Divisions indicate the level of housing activity in the County during the program year. While there are no specific indicators of affordability, this data does provide a baseline of housing development:

Building Inspections

- 12,768 Inspections / Re-Inspections Performed
- 1,338 Residential Building Permits Issued
- 785 New Single Family Dwellings

Development Services

- Subdivision Plat Approvals:
 - 36 Final Plats

HUD's Low Income Housing Tax Credit database shows the following affordable housing unit developments currently available in Lexington County:

HUD ID Number	Development	Address	Total Units	Total Low Income Units
SCA 1987011	Sweetbriar Apartments	200 Libby Drive	48	48
SCA 1988019	1904-06-08 Lorick Street	1904 Lorick Street	3	3
SCA 1988069	Town & Country Apartments	501 Roberts Street	46	46
SCA 1989001	2921 & 2931 Taylor Road	2921 Taylor Road	2	2
SCA 1989023	Westfield Gardens Apartments	345 Community Drive	24	24
SCA 1990009	Gentle Pines Apartments	566 N. Brown Street	150	150
SCA 1990014	Middle Street Apartments	1522 Middle Street	3	3
SCA 1991016	Westbridge Apartments	100 B Avenue	112	112
SCA 1992035	Scarlette Oaks	200 Old Chapin Road	40	40
SCA 1993015	River Oaks Apartments	5324 Bush River Road	100	100
SCA 1996004	Chimney Ridge Apts. Phase II	300 Palmetto Park Blvd.	48	48
SCA 1997003	Creek View Apartments	521 Willis Street	60	60
SCA 1998005	Columbiana Ridge Apts. Ph. II	401 Columbiana Drive	36	28
SCA 1999007	Elm Creek Apartments	295 N. Lawrence Avenue	40	40
SCA 2004009	Fern Hall Crossing	600 Fern Hall Drive	40	40

Lexington County, South Carolina

Program Year 2010 Consolidated Annual Performance and Evaluation Report

Manufactured housing remains a common choice for affordable housing in the County. To improve the quality of this housing, the County's Building Inspection staff requires and enforces underpinning on all manufactured housing units and make sure each new unit has been certified to meet HUD manufactured housing standards. Requiring underpinning encourages energy efficiency by restricting airflow beneath the units that helps reduce cooling costs in the summer and heating costs in the winter. County staff also inspects each new unit to make sure all mechanical systems are working properly. This increases energy efficiency by making sure all systems are operating at proper levels and helps owners prevent costly repairs that may result from malfunctioning systems.

Increasing awareness of energy efficiency issues among consumers and mobile home park owners is encouraged through the efforts of the South Carolina Energy Office (SCEO), the Manufactured Housing Institute of South Carolina and other organizations. The SCEO helps identify ways to minimize utility bills while maintaining comfortable living conditions. The SCEO concentrates on educating residential builders, inspectors and homeowners about building practices and behavioral changes that will lead to greater energy efficiency. The Manufactured Housing Institute of South Carolina is a non-profit business association representing more than 1,000 member companies involved in the manufactured and modular housing industries in the Palmetto State. The Rehabilitation Programs offered by the County will incorporate energy efficiency provisions.

Further efforts supporting the need for affordable housing include ongoing communication and interaction with the Homebuilder's Association of Greater Columbia (HBAGC), the Greater Columbia Association of Realtors (GCAR) and other members of the housing development community. The County recognizes that there are complex issues surrounding affordable housing and strives to continue ongoing efforts to address them through communication and contact with these groups. The County's Building Official is an active member of the HBAGC and attends their events regularly. Grant staff has increased the communication with realtors and lenders through workshops and information sessions throughout the County to discuss the available programs.

Economic Development continues to be a priority for the County and bears a direct relationship to affordable housing. The County's Economic Development Staff works closely with the Central South Carolina Alliance (CSCA), the South Carolina Department of Commerce, and many others to actively recruit higher-tech/higher-wage industries particularly to the less developed areas of the County. Increased development reduces residential tax burdens, creates greater affordability options for new and existing homeowners, and leads to additional transportation options.

Lexington County continues to be actively involved in the efforts of the Central Midlands Regional Transit Authority (CMRTA). The CMRTA was established in October 2002 with the goals of providing safe, dependable, accessible and affordable public transportation throughout the Midlands area including Lexington County. Since 2002, the CMRTA has provided transportation for more than 2 million passengers, expanded route services and introduced 43 new ADA accessible buses that offer a safer and more comfortable mode of transportation. Participation in the CMRTA provides the County with the opportunity to address the transportation needs of County residents and participate in regional long-range planning activities.

By participating in groups such as the Midlands Coalition for the Homeless, AIDS Housing of Metro Columbia, Red Cross Emergency Food and Shelter Board, United Way Food, Shelter, Safety and Transportation Board and coordination with the affordable housing initiatives of other area entitlement communities (City of Columbia, Richland County, State of South Carolina), the County continues to actively support efforts to provide affordable housing options for special needs populations.

The Grant Programs Division actively encourages and supports the efforts of non-profit organizations and other groups serving special needs populations. Ongoing discussion, collaboration and participation in meetings with these groups contribute to assisting the County's special needs populations in a variety of ways including improved population counts.

The County has ongoing collaboration and discussion with all interest groups serving the elderly to identify any potential housing or other needs that could be addressed by the County's Community Development Block Grant and HOME Investment Partnership programs. Staff routinely attends meetings and events sponsored by these groups to continue to be aware of needs and issues of the elderly.

Lexington County has expanded its approach to affordable housing to include homeownership opportunities and comprehensive rehabilitation. The County continues to also concentrate efforts on expansion and improvement of infrastructure. This will open up areas of the County that are now reliant upon large tracts of land to support the required septic and well systems for residential, commercial, and industrial units. County officials feel strongly that without basic elements of potable water, sewer and paved roads in place, the housing market will not offer the diversity of price and size that leads to affordability for all. In addition, there will remain limited opportunities for competitive employment in the more remote areas of the County without the proper infrastructure in place.

Lexington County supports the efforts of Midlands Technical College and expansion of its programs to the rural, underserved areas of the County. Expanded educational opportunities result in a more educated workforce, higher-paying jobs, and greater housing options for residents of the County.

The Lexington County Grant Programs Division continues to pursue efforts toward coordination and communication among area service providers and affordable housing providers. The County is actively involved in various groups and associations and compiles information on efforts being made in the area on an ongoing basis. The County has developed and continues to maintain an inventory of services, programs and service populations.

Continuum of Care

HUD defines a Continuum of Care as a community plan to organize and deliver housing and services to meet the specific needs of people who are homeless as they move to stable housing and maximum self-sufficiency. It includes action steps to end homelessness and prevent a return to homelessness. Since 1994, HUD has been encouraging communities to address the problems of housing and homelessness with the Continuum of Care concept. This concept is designed to help communities develop the capacity to envision, organize, and plan comprehensive and long-term solutions to addressing the problem of homelessness in their community.

HUD identified the following as fundamental components of a comprehensive Continuum of Care system:

- Outreach, intake, and assessment to:
 - Identify an individual's or family's service and housing needs, and
 - Link them to appropriate housing and/or service resource.
- Emergency shelter and safe, decent alternatives to the streets.
- Transitional housing with supportive services to help people develop the skills necessary for permanent housing.
- Permanent housing and permanent supportive housing.

The Midlands Area Consortium for the Homeless (MACH) is the primary example of the Continuum of Care concept in the Lexington County area. The MACH, formed in July 1994, provides a linkage for the coordination of services to the homeless in Lexington County and throughout the Midlands region. Membership includes over 60 private, public, nonprofit, federal, state, city, and county agencies. The MACH addresses homelessness by promoting collaboration and planning among state and local governments, corporate and non-profit organizations, and faith-based entities that support individuals and families in their quest to move from homelessness to housing. Lexington County Grant Programs staff participates in MACH meetings, HMIS Task Force, and the Evaluation and Grant committees to maintain current information about homeless issues in the Midlands area.

The MACH has identified gaps in the Continuum of Care including the need to improve services and develop additional emergency shelter for persons who are not eligible for the existing shelters, transitional housing and permanent housing for singles, families and persons living with HIV/AIDS. There are, however, few providers with the capacity to expand their existing facilities. The MACH continues to promote collaboration to meet the changing needs of the homeless community.

Other Actions

OBSTACLES TO MEETING UNDERSERVED NEEDS

Lexington County has many housing and community development needs as outlined in the County's 2010 – 2014 Consolidated Plan.

During the 2010 Program Year, and as part of the 2011 Annual Action Plan process, Lexington County continued to receive requests and inquiries regarding possible CDBG and HOME funding assistance. The requests typically concern a variety of needs including assistance with home renovation, water and sewer line improvements, and road paving. To the extent possible based on their priority, these needs are addressed either in the County's Annual Action Plans, or through referral information to other resources.

GAPS IN INSTITUTIONAL STRUCTURE

Some of the area institutions contributing to the implementation of Lexington County's housing and community development objectives include:

Federal

- U.S. Department of Housing and Urban Development
- U.S. Department of Agriculture Rural Development

<u>State</u>

- South Carolina Department of Commerce
- South Carolina State Housing Finance and Development Authority
- Office of the Governor Office of Economic Opportunity
- S.C. Department of Health and Environmental Control HOPWA Program

<u>County</u>

- Lexington County Department of Community Development
- Lexington County Department of Economic Development
- Lexington County Recreation and Aging Commission
- Irmo-Chapin Recreation Commission
- Lexington County Department of Social Services

Non-Profits

- Babcock Center
- Sistercare
- Harvest Hope Food Bank
- Community Assistance Providers
- Central SC Habitat For Humanity
- Lexington Interfaith Community Services
- Aiken/Barnwell/Lexington Community Action Commission
- American Red Cross Central South Carolina Chapter
- Carolina Community Development Corporation
- Lexington/Richland Alcohol and Drug Abuse Commission

Lexington County, South Carolina

Program Year 2010 Consolidated Annual Performance and Evaluation Report

Though there are numerous public and private service providers serving the residents of Lexington County, no comprehensive, formal integration of service delivery exists at this time and data is not regularly shared and available. However, informal linkages and smaller scale formal liaisons exist between individual agencies and organizations for referrals, resource allocation, and other services. The County recognizes the need for ongoing analysis, evaluation and improvement of the institutional structure.

PUBLIC HOUSING AND RESIDENT INITIATIVES

There is no Public Housing Authority for residents living in the unincorporated areas of the County. The Cayce Housing Authority assists 40 households in four different housing communities in the City of Cayce and is the only public housing authority in Lexington County. The Section 8 Housing Voucher Program administered by the South Carolina State Housing Finance and Development Authority is the primary mechanism for public rental assistance for most County residents. In recent years the emphasis of the Section 8 program has shifted from project-based housing assistance, where housing units are subsidized, to tenant-based assistance, where tenants are given funds to subsidize the housing of their choice within program guidelines for cost and other associated standards. In fiscal year 2010, 884 families in Lexington County were assisted by funds from the SC State Housing Assistance Programs totaling \$10,292,755.

MONITORING

The Lexington County Grant Programs Division staff conducts on-going desk monitoring of its activities and subrecipients. This monitoring includes review of reimbursement requests and monthly reports. The Grant Programs Division staff also conducts on-site monitoring of all subrecipients at least once during the project. The on-site monitoring uses checklists to evaluate the compliance of the projects/activities with all aspects of the CDBG program.

The following steps summarize monitoring policies and procedures:

- Review and analyze project budgets, national objectives, activity eligibility and other application details to determine potential projects.
- Prepare thorough and comprehensive subrecipient agreement providing details of the project and requirements.
- Evaluate environmental impact of project and implement required procedures.
- Review ongoing written status reports and other communications to monitor for adherence to timelines and compliance requirements.
- Visit project site before, during and after construction
- Monitor all subrecipient projects at least once during the project to determine compliance with all applicable laws, regulations and policies.
- Review and approve payment requests.
- Prepare and coordinate monthly reports on project status, expenditures to date, and timeliness.
- Prepare monthly report of CDBG draws detailing funds drawn on each active project and overall progress made to meet HUD timeliness requirements.
- Analyze HUD IDIS reports monthly to reconcile balances and timeliness amounts.

2010 Monitoring

Through the desk monitoring, the County has been able to ensure all regulations and procedures are being followed. The reimbursement review found some subrecipients incorrectly reporting information and these were returned and corrected prior to approval. This type of monitoring has resulted in better documentation, accurate reporting, and an increased awareness of compliance issues. In program year 2010, the Grant Programs Division staff conducted six (6) monitoring visits. In addition to identifying compliance issues, the on-site monitoring enhances the staff's relationship with subrecipients and also identifies potential training needs.

EVALUATE AND REDUCE LEAD BASED PAINT HAZARDS

It is estimated that 8.3% of the housing units in the County may have some lead-based paint. Of these units, 95-100% are estimated to be low and moderate-income households. The County continues its efforts towards reducing the hazards of lead based paint to its citizens and particularly those who are LMI. Staff maintains a variety of HUD-developed brochures describing the dangers of lead and lead paint. The brochures include information on common instances of lead-paint such as home remodeling. The County continues to make these brochures available to the public and has ongoing communication with the South Carolina Department of Health and Environmental Control and the County's Building Services division to distribute this information.

The County's Minor Home Repair Program only addresses repairs that do not disturb a painted surface. The total cost and capacity required to address lead-based paint precludes the County from addressing repairs that may invoke the HUD lead-based paint requirements.

The County's HOME Program has incorporated in the policies lead-based paint testing and abatement. All homes built prior to 1978 require lead-based paint testing.

OUTREACH TO MINORITY AND WOMEN-OWNED BUSINESSES

The Lexington County Grant Programs Division strives to make bid opportunities available to all eligible businesses, to include those owned by minorities and women. Advertisement efforts are regional and statewide in nature and reflect the global and technological arena most businesses operate in today. They include the South Carolina Business Opportunity Report, the County's Internet website, and postings in the lobby of the County Administration building.

HUD Program Requirements

NATIONAL OBJECTIVES AND ELIGIBLE ACTIVITIES

Each activity funded by the County's CDBG Program addresses at least one of HUD's National Objectives. The three National Objectives are:

- **Benefit low and moderate-income persons** (as an Area Benefit, Limited Clientele, Housing, or Job Creation/Retention activity)
- *Aid in the prevention or elimination of slums or blight* (on an Area Basis, Spot Basis, or a previously approved Urban Renewal project area)
- *Meet an urgent need* (must pose a serious and immediate threat; be of recent origin, unable to be financed by the entitlement, and with no other sources of funding available)

In addition to meeting a National Objective, Lexington County's CDBG funds are used only to implement eligible activities determined by HUD. The Program structure allows the local jurisdiction flexibility in deciding on specific projects that meet the eligibility requirements. This enables the County to best determine its needs and more effectively direct expenditures. The basic types of eligible activities include:

- Activities Related to Real Property (i.e., public facilities and improvements, clearance and demolition, rehabilitation)
- Activities Related to Economic Development (i.e., real property equipment and improvements, micro-enterprise assistance)
- Activities Related to Public Services (i.e., job training and employment, crime prevention, Fair Housing counseling)
- Assistance to Community Based Development Organizations (i.e., neighborhood revitalization, energy conservation)
- Other Activities (i.e., relocation assistance, loss of rental income, assistance to institutions of higher learning)
- Planning and Administration

During the program year, most applicable activities addressed the National Objective of benefit to low and-moderate income persons and two activities addressed the elimination of slums or blight.

HOME Investment Partnerships (HOME) Program

The primary objective of the HOME Investment Partnerships (HOME) Program is to create affordable housing for LMI households. HOME provides formula grants to states and localities that communities use, often in partnership with local nonprofit groups, to fund a wide range of activities that build, buy, and/or rehabilitate affordable housing for rent or homeownership or provide direct rental assistance to low-income people.

DISPLACEMENT / RELOCATION

The Uniform Relocation Assistance and Real Property Acquisition Policies Act of 1970 requires that an activity using federal funds that serves to displace or relocate individuals of low- and moderate-income be undertaken in a specific manner, as prescribed by law, in order to minimize the impact on the individual.

There were no relocation expenditures during the 2010 program year.

PROGRAM INCOME

There was no program income generated by any of the CDBG or HOME activities during the program year. Within the CDBG program, there were no revolving loan programs, float funded activities, sale of property, loan repayments, lump sum draw down payments, or other activity that would generate income.

Self-Evaluation

The CDBG and HOME programs have helped Lexington County and its subrecipients address housing and redevelopment problems. The program funds have been used for home repairs, downpayment assistance, construction of waterlines, facility improvements, demolition and clearance, assist domestic violence shelters, after-school program, and to purchase a food pantry vehicle.

The County's overall annual performance for July 1, 2010 through June 30, 2011 shows that we've made great advances in achieving our established goals as stated in the in the approved Action Plan. Eight (8) CDBG projects were completed this year and the sixteen (16) projects that were continued are expected to be complete in Program Year 2011. The County successfully met HUD's annual test for timeliness of expenditures and projects are proceeding on schedule and within established budgets. The HOME Program provided twenty-seven (27) households \$5,000 in downpayment and/or closing cost assistance, fifteen (15) households were assisted with repairs to their homes, and the CHDO, Carolina Community Development Corporation, completed the construction of one house to sale to a low-to-moderate income household.

PERFORMANCE MEASUREMENT

On March 7, 2006 HUD established its standards for performance measurement through the publication of the *Notice of Outcome Performance Measurement System for Community Planning and Development Formula Grant Programs* in the Federal Register. As described in the Federal Register, the outcome performance measurement system enables HUD to collect information on the outcomes of activities funded with CPD formula grant assistance and to aggregate that information at the national, state, and local level. As of October 1, 2006 HUD required this performance measurement information on all CDBG-funded projects.

Each project or activity funded by the Lexington County CDBG and HOME programs are assigned one of the three objectives that relate to the statutory purposes of the program:

- **1. Creating a Suitable Living Environment:** In general, this objective relates to activities that are designed to benefit communities, families or individuals by addressing issues in their living environment. It relates to activities that are intended to address a wide range of issues faced by LMI persons from physical problems with their environment, such as poor quality infrastructure, social issues such as crime prevention, literacy, or health services.
- **2. Providing Decent Housing:** The activities that typically would be found under this objective are designed to cover the wide range of housing possible under CDBG. This objective focuses on housing programs where the purpose of the program is to meet individual family or community needs.
- **3. Creating Economic Opportunities:** This objective applies to types of activities related to economic development, commercial revitalization, or job creation.

For each <u>objective</u> selected for a specific project, one of three <u>outcome</u> categories that best reflect what is proposed to be achieved by funding that activity is chosen. The three outcome categories are:

- **1. Improving Availability or Accessibility:** This outcome category applies to activities that make services, infrastructure, public services, housing, or shelter available or accessible to low- and moderate-income persons, including those with disabilities. In this category, accessibility not only refers to physical barriers, but also to making the affordable basics of daily living available and accessible (i.e., increased access to various services, housing units, or facilities) to low- and moderate-income persons. Where a service or facility did not exist, the assistance provided results in "new" access to that service or facility. Where a service or facility was limited in size or capacity, and the assistance expanded the existing service or facility, the result would be improved access.
- **2. Improving Affordability:** This outcome category applies to activities that provide affordability in a variety of ways in the lives of low- and moderate-income people. It can include creating or maintaining affordable housing, basic infrastructure hookups, or services such as transportation or daycare.
- **3. Improving Sustainability:** This outcome applies to projects where the activity or activities are aimed at improving communities or neighborhoods, helping to make them livable or viable by providing benefit to persons of low- and moderate-income or by removing or eliminating slums or blighted areas, through multiple activities or services that sustain communities or neighborhoods.

The three objectives are combined with the three outcome categories to come up with a matrix of nine potential outcome statements. These objectives, outcomes and outcome strategies are reviewed and assigned to each project and entered into HUD's Integrated Disbursement and Information System (IDIS) to comply with the performance measurement regulations.

OUTCOME STATEMENT MATRIX										
	Outcome 1: Availability or Accessibility	Outcome 2: Affordability	Outcome 3: Sustainability							
Objective 1: Suitable Living Environment	Enhance Suitable Living Environment through Improved Accessibility	Enhance Suitable Living Environment through Improved or New Affordability	Enhance Suitable Living Environment through Improved or New Sustainability							
Objective 2: Decent Housing	Create Decent Housing with Improved or New Availability	Create Decent Housing with Improved or New Affordability	Create Decent Housing With Improved or New Sustainability							
Objective 3: Economic Opportunities	Provide Economic Opportunity through Improved or New Accessibility	Provide Economic Opportunity through Improved or New Affordability	Provide Economic Opportunity through Improved or New Sustainability							

Citizen Participation

A notice of availability for public review of the Consolidated Annual Performance and Evaluation Report (CAPER) was published on August 18, 2011 in *The Chronicle* newspaper.

A public hearing will be held August 31, 2011, at 1:00 p.m. to receive comments on the CAPER. The 15-day public comment period will begin August 19, 2011 and end September 2, 2011.

Four staff persons attended the public hearing. There were no comments received.

NOTICE OF AVAILABILITY AND PUBLIC HEARING Lexington County Community Development Block Grant Program

Consolidated Annual Performance and Evaluation Report (CAPER)

The County of Lexington Community Development Department announces the availability of the draft CAPER for public review covering the period July 1, 2010 – June 30, 2011. The CAPER is an annual report and evaluation of Lexington County's Community Development Block Grant and Home Investment Partnerships programs.

Public review and comment on the draft CAPER is invited. Copies may be obtained by calling the Lexington County Community Development Department at (803) 785-8121 or by e-mailing rdean@lex-co.com. Written comments will be accepted through September 2, 2011 and should be addressed to Rhonda Dean, Lexington County Community Development Department, 212 South Lake Drive, Suite 401, Lexington, SC 29072.

Housing and Community Development Needs

A public hearing to solicit comments on the draft CAPER and housing and community development needs is scheduled for Wednesday, August 31, 2011 at 1:00 p.m. The hearing will be held in the County of Lexington Council Chambers at 212 South Lake Drive, 2nd floor, Lexington, SC 29072.

Lexington County does not discriminate on the basis of age, color, religion, sex, national origin, familial status, or disability and handicapped status in the admission or access to, or in the treatment or employment within, its federally-assisted programs and activities.

Date of Notice: August 18, 2011

Program Year 2010 Federal Reports

- CDBG Program Financial Summary Report
- CDBG Program Timeliness Report
- HOME Program Match Report
- HOME Program Housing Performance Report

U.S. DEPARTMENT OF HOUSING AND URBAN DEVELOPMENT OFFICE OF COMMUNITY PLANNING AND DEVELOPMENT PR 26 - CDBG Financial Summary Report

Grantee	LEXINGTON COUNTY, SC
Program Year	2010
PART I: SUMMARY OF CDBG RESOURCES	
01 UNEXPENDED CDBG FUNDS AT END OF PREVIOUS PROGRAM YEAR	1,727,351.99
02 ENTITLEMENT GRANT	1,630,118.00
03 SURPLUS URBAN RENEWAL	0.00
04 SECTION 108 GUARANTEED LOAN FUNDS	0.00
05 CURRENT YEAR PROGRAM INCOME	0.00
06 RETURNS	0.00
07 ADJUSTMENT TO COMPUTE TOTAL AVAILABLE	0.00
08 TOTAL AVAILABLE (SUM, LINES 01-07)	3,357,469.99
PART II: SUMMARY OF CDBG EXPENDITURES	
09 DISBURSEMENTS OTHER THAN SECTION 108 REPAYMENTS AND PLANNING/ADMINISTRATION	1,786,047.01
10 ADJUSTMENT TO COMPUTE TOTAL AMOUNT SUBJECT TO LOW/MOD BENEFIT	0.00
11 AMOUNT SUBJECT TO LOW/MOD BENEFIT (LINE 09 + LINE 10)	1,786,047.01
12 DISBURSED IN IDIS FOR PLANNING/ADMINISTRATION	178,304.61
13 DISBURSED IN IDIS FOR SECTION 108 REPAYMENTS	0.00
14 ADJUSTMENT TO COMPUTE TOTAL EXPENDITURES	0.00
15 TOTAL EXPENDITURES (SUM, LINES 11-14)	1,964,351.62
16 UNEXPENDED BALANCE (LINE 08 - LINE 15)	1,393,118.37
PART III: LOWMOD BENEFIT THIS REPORTING PERIOD	
17 EXPENDED FOR LOW/MOD HOUSING IN SPECIAL AREAS	0.00
18 EXPENDED FOR LOW/MOD MULTI-UNIT HOUSING	0.00
19 DISBURSED FOR OTHER LOW/MOD ACTIVITIES	1,785,567.01
20 ADJUSTMENT TO COMPUTE TOTAL LOW/MOD CREDIT	0.00
21 TOTAL LOW/MOD CREDIT (SUM, LINES 17-20)	1,785,567.01
22 PERCENT LOW/MOD CREDIT (LINE 21/LINE 11)	99.97%
LOW/MOD BENEFIT FOR MULTI-YEAR CERTIFICATIONS	
23 PROGRAM YEARS(PY) COVERED IN CERTIFICATION	PY: 2010 PY: 2011 PY: 2012
24 CUMULATIVE NET EXPENDITURES SUBJECT TO LOW/MOD BENEFIT CALCULATION	1,785,567.01
25 CUMULATIVE EXPENDITURES BENEFITING LOW/MOD PERSONS	1,785,567.01
26 PERCENT BENEFIT TO LOW/MOD PERSONS (LINE 25/LINE 24)	100.00%
PART IV: PUBLIC SERVICE (PS) CAP CALCULATIONS	
27 DISBURSED IN IDIS FOR PUBLIC SERVICES	186,570.45

DATE: 9/29/2011 TIME: 4:21:13 pm PAGE: 1/2

IDIS

U.S. DEPARTMENT OF HOUSING AND URBAN DEVELOPMENT OFFICE OF COMMUNITY PLANNING AND DEVELOPMENT PR 26 - CDBG Financial Summary Report

28 PS UNLIQUIDATED OBLIGATIONS AT END OF CURRENT	
PROGRAM YEAR	17,755.23
29 PS UNLIQUIDATED OBLIGATIONS AT END OF PREVIOUS PROGRAM YEAR	76,456.68
30 ADJUSTMENT TO COMPUTE TOTAL PS OBLIGATIONS	0.00
31 TOTAL PS OBLIGATIONS (LINE 27 + LINE 28 - LINE 29 + LINE 30)	127,869.00
32 ENTITLEMENT GRANT	1,630,118.00
33 PRIOR YEAR PROGRAM INCOME	0.00
34 ADJUSTMENT TO COMPUTE TOTAL SUBJECT TO PS CAP	0.00
35 TOTAL SUBJECT TO PS CAP (SUM, LINES 32-34)	1,630,118.00
36 PERCENT FUNDS OBLIGATED FOR PS ACTIVITIES (LINE 31/LINE 35)	7.84%
PART V: PLANNING AND ADMINISTRATION (PA) CAP	
37 DISBURSED IN IDIS FOR PLANNING/ADMINISTRATION	178,304.61
38 PA UNLIQUIDATED OBLIGATIONS AT END OF CURRENT PROGRAM YEAR	0.00
39 PA UNLIQUIDATED OBLIGATIONS AT END OF PREVIOUS PROGRAM YEAR	418.00
40 ADJUSTMENT TO COMPUTE TOTAL PA OBLIGATIONS	0.00
41 TOTAL PA OBLIGATIONS (LINE 37 + LINE 38 - LINE 39 +LINE 40)	177,886.61
42 ENTITLEMENT GRANT	1,630,118.00
43 CURRENT YEAR PROGRAM INCOME	0.00
44 ADJUSTMENT TO COMPUTE TOTAL SUBJECT TO PA CAP	0.00
45 TOTAL SUBJECT TO PA CAP (SUM, LINES 42-44)	1,630,118.00
46 PERCENT FUNDS OBLIGATED FOR PA ACTIVITIES (LINE 41/LINE 45)	10.91%

DATE: 9/29/2011 TIME: 4:21:13 pm PAGE: 2/2

IDIS - PR56 U.S. Department of Housing and Urban Development Office of Community Planning and Development Integrated Disbursement and Information System									E: 05-04-11 E: 10:39 E: 1	
Current CDBG Timeliness Report Grantee : LEXINGTON COUNTY, SC										
PGM YEAR 2009	PGM YEAR START DATE 07-01-09	TIMELINESS TEST DATE 05-02-10	CDBG GRANT AMT 1.500.177.00	LETTER OF C UNADJUSTED 2.234.072.64	REDIT BALANCE ADJUSTED FOR PI 2.234.072.64	DRAW R UNADJ 1.49	ATIO ADJ 1.49	MINIMUM DISBURSEMEN UNADJUSTED	TO MEET TEST ADJUSTED	

2,350,393.06

1.44

1.44

2,350,393.06

2010

07-01-10

05-02-11

1,630,118.00

HOME Match Report

art I Participant Identification									Match Contributions for Federal Fiscal Year (yyyy)			
articipant No. (assigned b		of the Participating Jurisdie	ction			3. Name of Contact (p						
treet Address of the Partic	upating Jurisdiction	I				4. Contact's Phone Nu	imber (include	area code)				
ity												
t II Fiscal Year Su	mmarv											
		deral fiscal year				\$						
2. Match contrib	outed during cu	urrent Federal fiscal	year (see Part III.9.)			\$						
3. Total match a	available for cu	rrent Federal fiscal	year (line 1 + line 2)					\$				
4. Match liability	y for current Fe	ederal fiscal year						\$				
5. Excess matc	h carried over	to next Federal fisca	l year (line 3 minus line	e 4)				\$				
t III Match Contribu						7. Site Preparation,			0 T · · ·			
1. Project No.2. Date ofor Other IDContribution		bution (non-Federal sources) Fees, Charges		5. Appraised 6. Required C Land / Real Property Infrastructure	Construction Materials, Donated labor	8. Bo Financ		9. Total Match				
	(mm/dd/yyyy)											
		1		I				· · ·				

Federal Fiscal	Year	(yyyy)
----------------	------	--------

1. Project No. or Other ID	2. Date of Contribution	3. Cash (non-Federal sources)	4. Foregone Taxes, Fees, Charges	5. Appraised Land / Real Property	6. Required Infrastructure	7. Site Preparation, Construction Materials, Donated labor	8. Bond Financing	9. Total Match
	(mm/dd/yyyy)							

IDIS - PR85

U.S. Department of Housing and Urban DevelopmentDate:09-29-11Office of Community Planning and DevelopmentTime:16:03Integrated Disbursement and Information SystemPage:1HOMEHOMEHOMEHOME

Housing Performance Report - LEXINGTON COUNTY, SC

ProgramHOMEDate Range10/01/201009/28/2011Home Tenure TypeRental, Homebuyer, Homeowner Rehab, TBRA

									# of Total Un	its Of	the Total Units	8,
	Outcomes								Brought to Prop	perty the	the # occupied by	
Objectives	Availability / Accessibility		Affordability		Sustainability		Total by Objective		Standard	House	Households <= 80% AM	
	Units	\$	Units	\$	Units	\$	Units	\$	Units	\$	Units	\$
Suitable Living	0	0.00	0	0.00	0	0.00	0	0.00	0	0.00	0	0.00
Decent Housing	0	0.00	125	886,529.32	0	0.00	125	886,529.32	125	886,529.32	125	886,529.32
Economic Opportunity	0	0.00	0	0.00	0	0.00	0	0.00	0	0.00	0	0.00
Total by Outcome	0	0.00	125	886,529.32	0	0.00	125	886,529.32	125	886,529.32	125	886,529.32